

# Planning for the Future Sarasota Chamber's 101<sup>st</sup> Annual Meeting | September 17, 2021

Mark Wilson, President and CEO, <u>mwilson@flchamber.com</u>



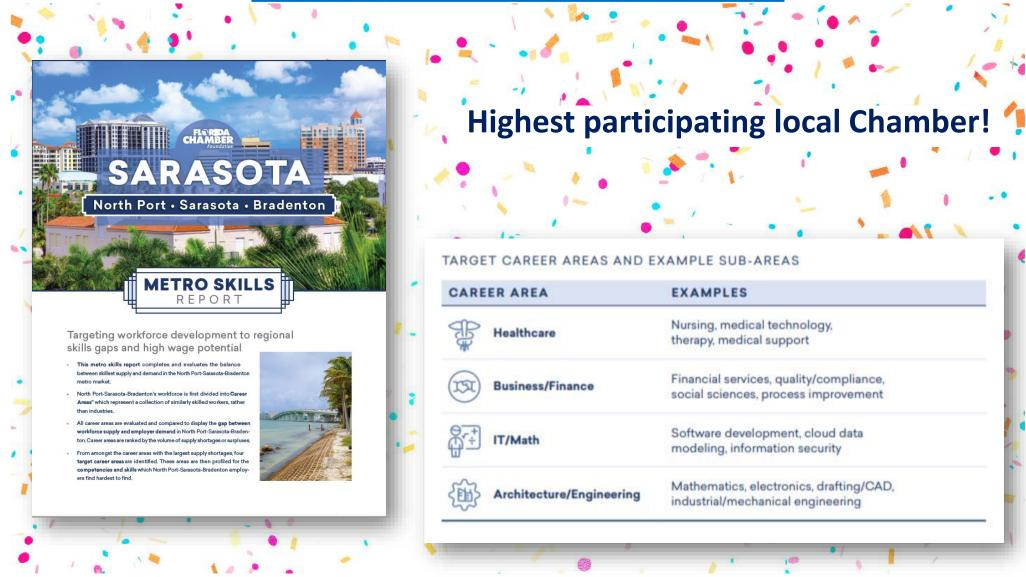
"Florida is changing. Our economics, our demographics and our politics are all changing and these changes are both opportunities and challenges."

#### Mark Wilson

President & CEO, Florida Chamber of Commerce



# Heather, Thank you for your Partnership





# **CONGRATULATIONS!**



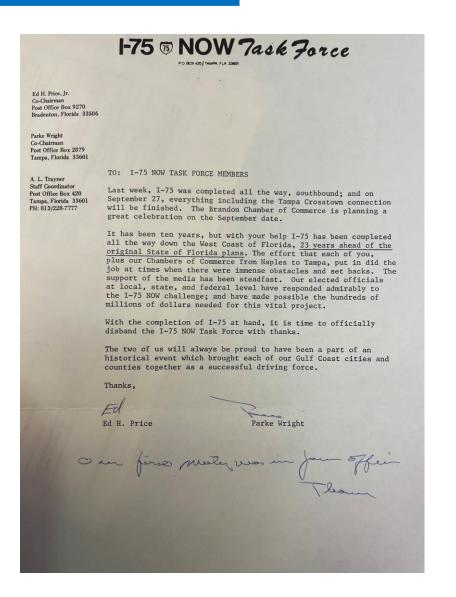






# History in Economic Development







## Florida At-A-Glance

- Florida's Economy \$1.15 Trillion GDP (15<sup>th</sup>)
- 22 Million Residents
  - 3<sup>rd</sup> / 26M By 2030 / More Than 800/Day
- 86.7 Million Visitors In 2020 (+50M by 2030)
- Pre-Pandemic, Florida Created More Than 1
   Out of Every 11 New U.S. Jobs since 2015





### Then vs. Now

<u>1921</u>

<u>2021</u>



Sarasota Population: 5,000

Florida Population: 997,000



Sarasota Population: 433,742

Florida Population: 21,938,256



Rent: \$15/month



Sarasota Rent: \$1,687/month



New Home: \$6,296



New Home: \$556,906



Gas: \$0.33/gallon



Gas: \$2.99/gallon



# The Florida 2030 Blueprint: Uniting Businesses For Good

17<sup>th</sup> to 10<sup>th</sup>

39 Goals

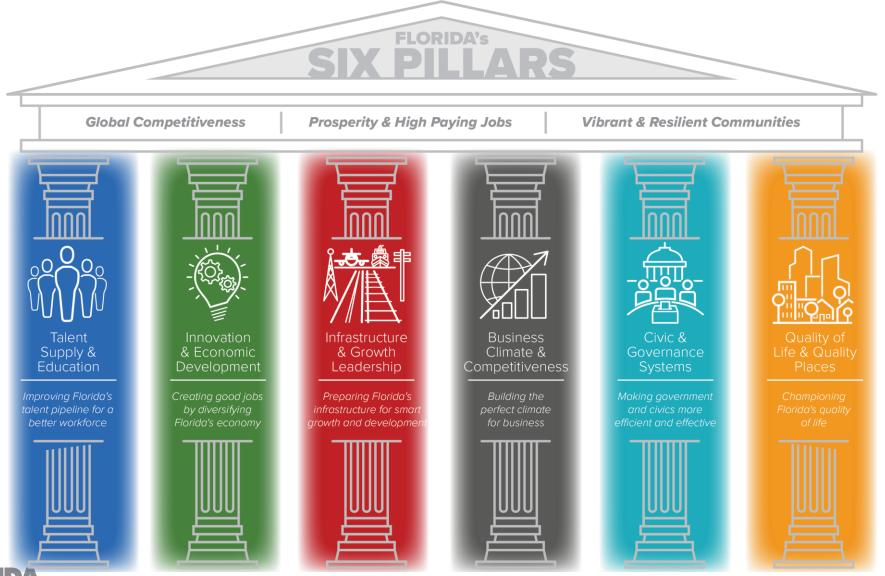
- +4 Million
- +2 Million
- +50 Million
- +3 Million





www.Florida2030.org

# Six Pillars Are Uniting Business For Good





Foundation

# 39 Goals to Create Economic Opportunity in Every Zip Code

#### WHERE DO WE WANT TO GO?

2030 Targets

GOALS

Global Competitiveness

Grow Florida into a top 10

global economy

Prosperity & High Paying Jobs

Create a path to prosperity for all zip codes in Florida Vibrant & Resilient Communities

Position Florida among the top states for attracting and retaining talent and visitors of all ages

Improving Florida's talent pipeline for a better workforce

>80% of Florida's workforce has essential employability skills

>60% of Floridians 25-64 have a high-value postsecondary certificate, degree, or training experience

95% of entering high school students graduate within 4 years

100% of Florida 8th graders read & perform math at or above grade level

100% of Florida 3rd graders read at or above grade level

100% of children are ready for kindergarten

Creating good jobs by diversifying Florida's economy

Top state for gross domestic product and top quartile most diversified state economy

#1 state for overseas visitors

Goods exports double and services exports triple

Top 5 state for manufacturing jobs

**Top 3** state for technology jobs **#1** state for business startups

Top 3 state for venture capital investments

Top 3 state for research and development funding and patents issued

Rural county share of Florida gross domestic product **doubles**  Preparing Florida's infrastructure for smart growth and development

**Diverse, attainable housing** to meet future demand

Every resident has access to **public** and **private mobility services** 

All major population and economic centers connected to regional, national, and global markets by high-capacity corridors

World's most capable spaceport; toptier airports, seaports, and surface transportation hubs in U.S.

100% of Florida residents have access to high-speed communications connectivity

**Diverse and reliable energy, water,** and waste management resources to meet future demand

All Florida residents protected by resiliency plans

#### WHERE DO WE WANT TO GO?

2030 Targets

Global Competitiveness Prosperity & H

Grow Florida into a top 10 global economy

Prosperity & High Paying Jobs

Create a path to prosperity for all zip codes in Florida Vibrant & Resilient Communities

Position Florida among the top states for attracting and retaining talent and visitors of all ages

Building the perfect climate for business

Actuarially sound property insurance rates based on actual risk and competition

#1 business tax climate in the nation

Regulatory, labor, and operating risk environments rated among top 5 in the nation

Environmental permitting and local land use processes rated among top quartile in the nation

Occupational licensing laws rated among top 5 in the nation

Legal climate improves to top quartile in the nation

Making government and civics more efficient and effective

GOALS

**100%** of **state agencies** aligned with Florida 2030 goals

100% of regional economic development plans aligned with Florida 2030 goals

**100%** of Florida residents covered by **regional visioning processes** 

**Increased** size and impact of nonprofit and philanthropic sectors

**Doubling** the rate of Floridians who **volunteer and participate** in civic and public service, moving us from the bottom to the **top quartile** 

Championing Florida's quality of life

Top 5 state for overall well being

Florida's brand and reputation as best place to live, work, raise a family, visit, learn, play, relocate, and compete remains top in the nation

> <10% of Florida children live in poverty and 100% have a pathway out

< 10% of Florida residents live in housing-cost burdened households

Crime rates rank among the lowest 10 states

Florida **protects and enhances** the value of its arts, culture, heritage, and sense of place



## Florida's Demographics **Are Changing**

Top Number: Estimated Increase **Bottom Number: Percent** 

**Population Change: 2010-2020** 

Florida: 15.6%

U.S.: 6.7%

#### Top Growth:

1. Orange	283,952
-----------	---------

- Hillsborough 230,536
- Miami-Dade 205,332
- 196,309 Broward
- Palm Beach 172,057
- 142,068 Lee
- Duval 131,304
- Polk 122,951
- 119,971 Osceola
- 10. Pasco 97,194

#### Top Growth Rate:

36,628

24.2%

24,286

30,846

17.1% 20,262

1. Osceola 44.7%
------------------

-2,427

-4.9%

-1.4%

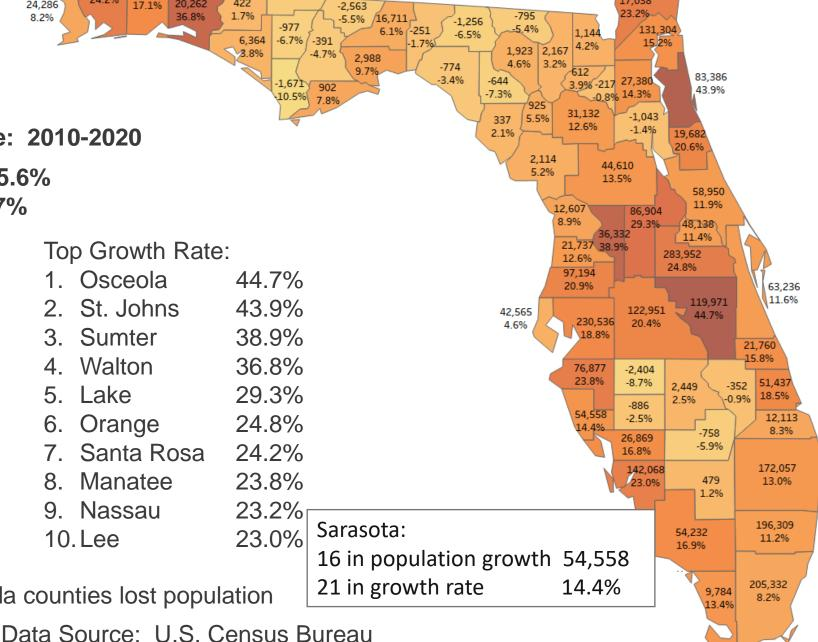
422

6,364

- St. Johns 43.9%
- Sumter 38.9%
- Walton 36.8%
- 29.3% Lake
- 24.8% Orange
- Santa Rosa 24.2%
- Manatee 23.8%
- 23.2% Nassau
- 23.0% 10. Lee

17 Florida counties lost population

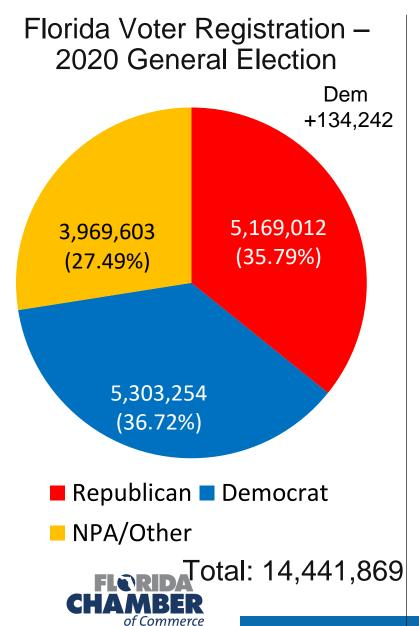


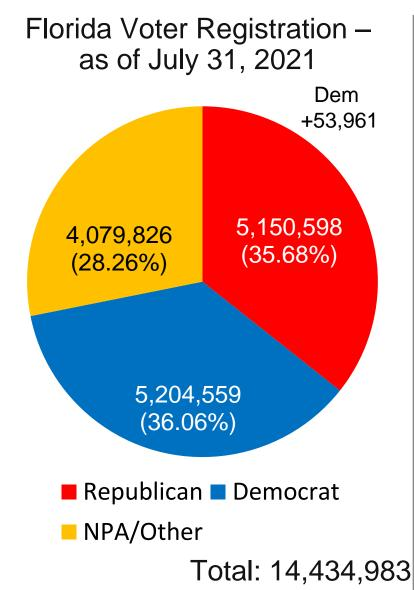


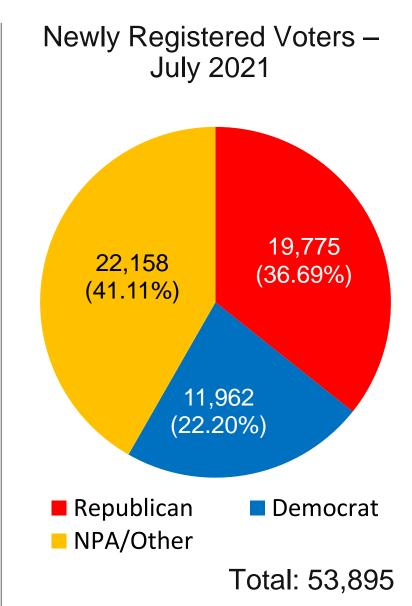
17,038

# Florida Politics Are Changing

Florida Hits 14 Million Registered Voters

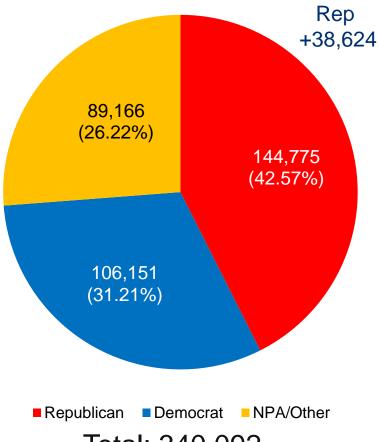






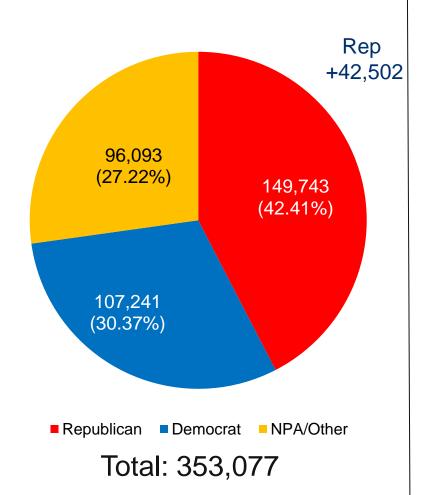
# Florida Politics Are Changing

Sarasota Registration (2020 General Election)

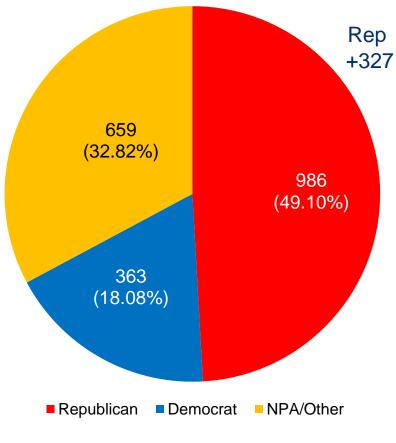


Total: 340,092

FLORIDA CHAMBER of Commerce Sarasota Registration (as of July 31, 2021)



New Sarasota Registration (July 2021)



Total: 2,008

## Recruiting Better Candidates





"TOMORROW'S LEADERS START HERE"

## Sarasota County has 16+ local elections in 2021-2022

#### 2021 Local Races:

• 2 Venice City Commission Seats

#### 2022 Local Races:

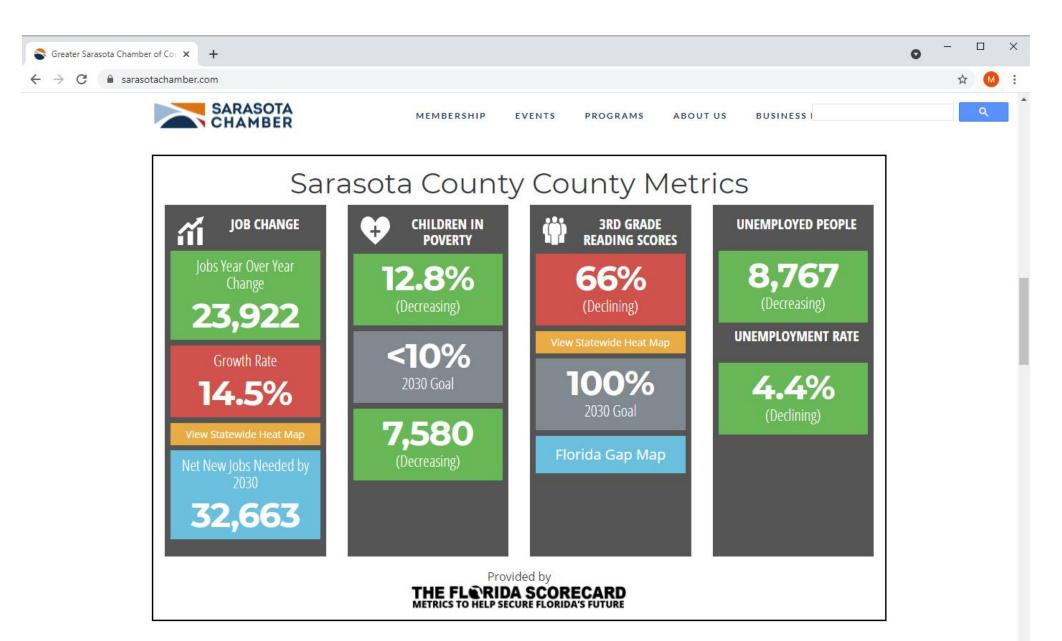
- 2 County Commission Seats
- 3 School Board Seats
- 9 City Seats
  - · Longboat Key, North Point, Sarasota & Venice



To learn about running for office or to a host a local candidate school

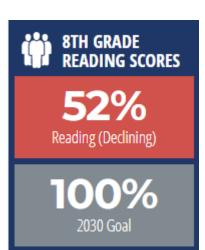
- Contact Andrew Wiggins | <u>awiggins@flchamber.com</u>

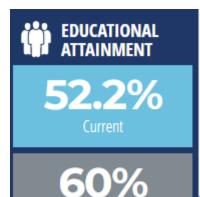
www.FIPL.org



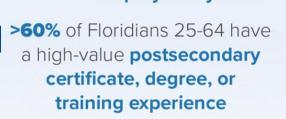


# Talent Matters: TheFloridaScorecard.org





# Improving Florida's talent pipeline for a better workforce >80% of Florida's workforce has essential employability skills






100% of Florida 8th graders
read & perform math at or above
grade level

100% of Florida 3rd graders read at or above grade level

**100%** of children are ready for kindergarten

# 3RD GRADE READING SCORES 54% (Declining) View Statewide Heat Map 100% 2030 Goal Florida Gap Map 3RD GRADE READING SCORES (Declining) View Statewide Heat Map 100% 2030 Goal Florida Gap Map






Sarasota

2030 Goal



#### Florida

Florida



#### Sarasota

Sarasota







Comprehensive dashboard

Reading scores by elementary school

Explore the map

School Name1	Kids Not Reading At Grade Level	Third Grade Reading Score
ALTA VISTA ELEMENTARY SCHOOL (SARASOTA)	47	39
ASHTON ELEMENTARY SCHOOL	24	86
ATWATER ELEMENTARY	41	64
BAY HAVEN SCHOOL OF BASICS PLUS	30	71
BRENTWOOD ELEMENTARY SCHOOL (SARASOTA)	56	45
CRANBERRY ELEMENTARY SCHOOL	37	69
EMMA E. BOOKER ELEMENTARY SCHOOL	72	28
ENGLEWOOD ELEMENTARY SCHOOL (SARASOTA)	24	72
FRUITVILLE ELEMENTARY SCHOOL	39	66
GARDEN ELEMENTARY SCHOOL	23	73
GLENALLEN ELEMENTARY SCHOOL	44	54
GOCIO ELEMENTARY SCHOOL	47	45
GULF GATE ELEMENTARY SCHOOL	35	70
IMAGINE SCHOOL AT NORTH PORT	25	71
IMAGINE SCHOOL AT PALMER RANCH	20	56
ISLAND VILLAGE MONTESSORI SCHL	25	60
LAKEVIEW ELEMENTARY SCHOOL (SARASOTA)	28	72
LAMARQUE ELEMENTARY SCHOOL	60	64
LAUREL NOKOMIS SCHOOL	31	73
PHILLIPPI SHORES ELEM. SCHOOL	26	81
PINE VIEW SCHOOL	1	99
SARASOTA ACADEMY OF THE ARTS	6	63
SARASOTA SUNCOAST ACADEMY	16	82
SOUTHSIDE ELEMENTARY SCHOOL (SARASOTA)	19	84
SUNCOAST SCHOOL FOR INN.STUD.	21	32
TATUM RIDGE ELEMENTARY SCHOOL	36	72
TAYLOR RANCH ELEMENTARY SCHOOL	44	64
TOLEDO BLADE ELEMENTARY SCHOOL	28	79
TUTTLE ELEMENTARY SCHOOL	73	38
VENICE ELEMENTARY SCHOOL	25	68
WILKINSON ELEMENTARY SCHOOL	42	46



Sarasota County public elementary schools each have between 1 and 73 kids not reading at grade level.

#### Visit

www.flchamber.com/floridagapmap to see how many kids at your area school are not reading at grade level.



# Creating Quality Jobs by Diversifying Florida's Economy

Goal: Rural county share of Florida gross domestic product doubles

GDP FOR RURAL COUNTIES

2.38% (Increasing)

4.62% 2030 Goal

2019

INTERNATIONAL VISITORS

14.547
Million (Improving)

Top 10 Countries

2020





Goal: #1 state for overseas visitors



# Creating Quality Jobs by Diversifying Florida's Economy

Florida

Goal: Top quartile most diversified state economy

Goal: Top 5
state for
manufacturing
jobs

**MANUFACTURING IOBS** (Decreasing) View Statewide Heat Map **12th** 

Sarasota **MANUFACTURING** JOBS ,775 (Decreasing) View Statewide Heat Map Share of Jobs **5.2%** (Increasing)





# Preparing Florida's Infrastructure for Smart Growth and Development

Goal: 100% of Florida residents have access to high-speed communications connectivity

Goal: World's most capable spaceport; top tier airports, seaports, and surface transportation hubs in U.S.

HIGH SPEED
COMMUNICATIONS

96.2%
(Increasing)

View Statewide Heat Map

100%
2030 Goal

HIGH SPEED
COMMUNICATIONS

97.7%
(Unchanged)

View Statewide Heat Map

100%
2030 Goal

Sarasota

2019



2020



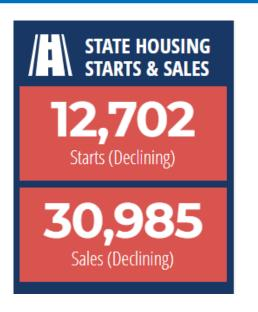




# Preparing Florida's Infrastructure for Smart Growth and Development

**Goal**: Diverse, attainable housing to meet future demand

Goal: All major population and economic centers connected to regional, national, and global markets by high-capacity corridors









# Building the Perfect Climate for Business

Goal: #1 jobs tax climate in the nation

Goal: Legal climate improves to top quartile in the nation









# Building the Perfect Climate for Business





#### **State Lawsuit Climate Report**

2015 2017 2019

#44 #46 #46



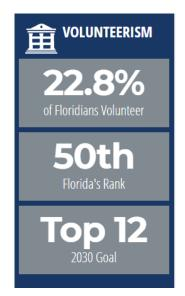




# Making Government and Civics More Efficient and Effective

Goal: Doubling
the rate of
Floridians who
volunteer and
participate in
civic and public
service

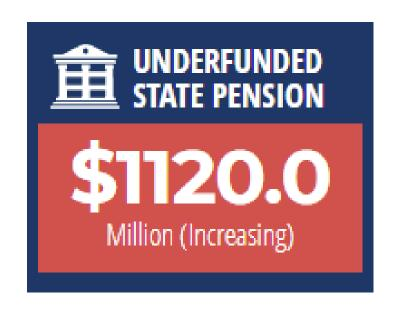








# Making Government and Civics More Efficient and Effective







# Championing Florida's Quality of Life

**Goal**: < 10% of Florida children live in poverty and 100% have a pathway out

**Goal**: < 10% of Florida residents live in housing-cost burdened households

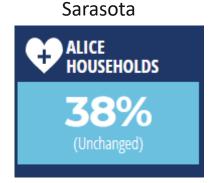
Florida CHILDREN IN **POVERTY** 20.1% <10% 2030 Goal 829,342 (Decreasing)

Sarasota CHILDREN IN **POVERTY 12.8%** (Decreasing) <10% 2030 Goal 7.580

**Florida** 

**Prosperity Project** 

Florida ALICE HOUSEHOLDS 46%





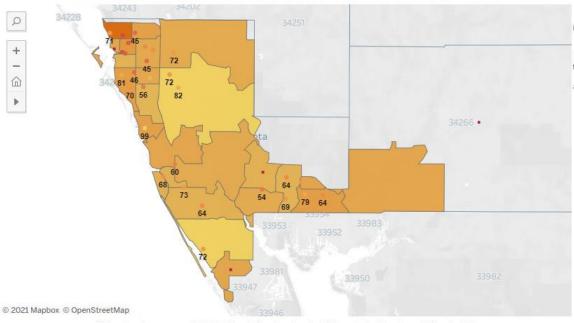


# The Florida Gap Map



#### Florida Chamber Foundation Prosperity Project

#### Elementary School Reading Scores by Poverty Rates of Children



Third grade reading scores are available below for each of the elementary schools in the county. Scroll down to see all of the school listings.

#### **Elementary School Reading Scores in Sarasota County**

School Name1	Kids Not Reading At Grade Level	Third Grade Reading Score
ALTA VISTA ELEMENTARY SCHOOL (SARASOTA)	47	39
ASHTON ELEMENTARY SCHOOL	24	86
ATWATER ELEMENTARY	41	64
BAY HAVEN SCHOOL OF BASICS PLUS	30	71
BRENTWOOD ELEMENTARY SCHOOL (SARASOT	56	45
CRANBERRY ELEMENTARY SCHOOL	37	69

The Third Grade Reading Score is the percentage of students who achieved Level 3 or Above in the 3rd Grade Reading Florida Standards Assessment. The map to the left shows each elementary school mapped with its score alongside the child poverty rate of the school's zip code.

#### Filter by County

Sarasota County

#### Filter by Age

Under-18

#### Map Legends

3rd Grade Reading Score

	100
Pove	rty Rate
0.0%	100.0%

Helpful Hint:

Zooming in to more detail? Hit the "Zoom Home" button in the top left hand corner of the map before navigating to a new county.







# - SAVE THE DATE AND REGISTER -

# 2021 FLORIDA CHAMBER ANNUAL MEETING & FUTURE OF FLORIDA FORUM

OCTOBER 27-28, 2021 I HYATT REGENCY GRAND CYPRESS I ORLANDO, FL

**MAGIC IS HAPPENING IN FLORIDA!** 

**REGISTER TODAY!** 









# Planning for the Future Sarasota Chamber's 101<sup>st</sup> Annual Meeting | September 17, 2021

Mark Wilson, President and CEO, <a href="mailto:mwilson@flchamber.com">mwilson@flchamber.com</a>

