Uniting Business for Good Citrus County Chamber

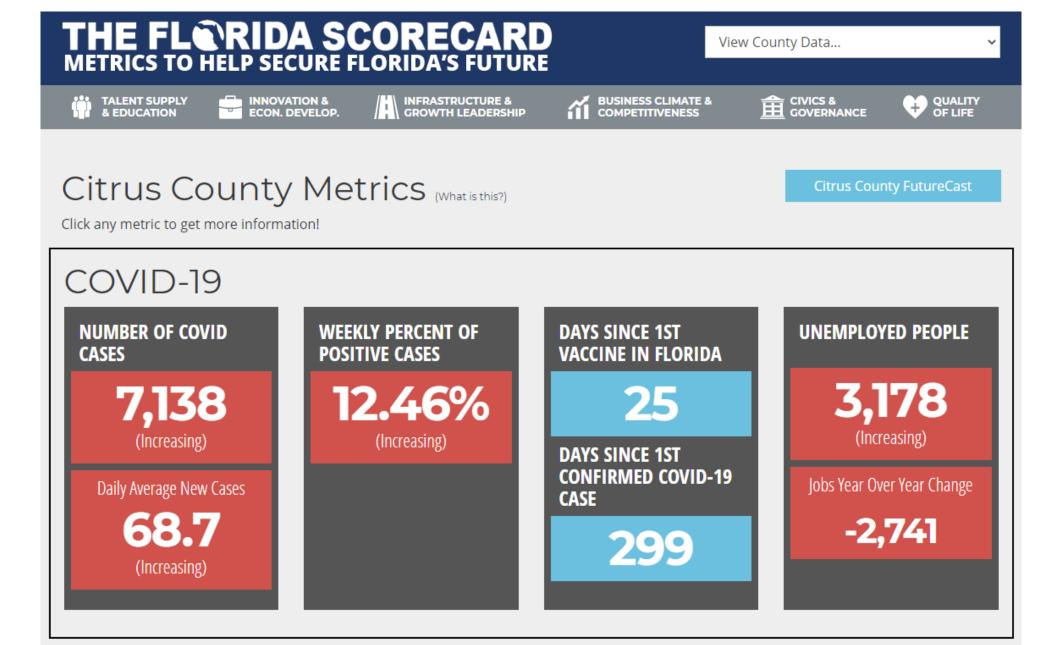
Mark Wilson, President & CEO, Florida Chamber of Commerce January 8, 2021



Is A Single Parent* In Florida Better Off Making \$9/hour or \$25/hour?

*with two kids under 5 and living in poverty.







www.theFloridaScorecard.org

The Florida 2030 Blueprint: Uniting Businesses For Good





39 Goals

www.Florida2030.org

2021 Legislative Session

1. COVID Liability Protections

- Contact Andrew Wiggins <u>awiggins@flchamber.com</u> to join the Local Chamber Coalition
- 2. E-Fairness/Online Sales Tax Reform
 - Contact Andrew Wiggins <u>awiggins@flchamber.com</u> to join the Local Chamber Coalition
- 3. Reemployment Comp/Taxes
 - Contact Carolyn Johnson <u>cjohnson@flchamber.com</u> to join Reemployment Comp Working Group

4. Lawsuit Abuse Reform

- Fund or Support the Florida Chamber Litigation & Regulatory Reform Center
- Ask your General Counsels to contact David Hart <u>dhart@flchamber.com</u> to be added to the General Counsel Communications List to help with efforts to improve Florida's bottom-5 legal climate

5. On Defense:

• M-CORES repeal; Failed unemployment computer-driven UI benefit increases; COVID-driven employer mandates; Budget hole-driven tax increases

Other Opportunities for Involvement:

- Testifying via Zoom when business issues come before committees
- Utilizing close relationships with your delegation members to advocate a Chamber issue



Florida At A Glance

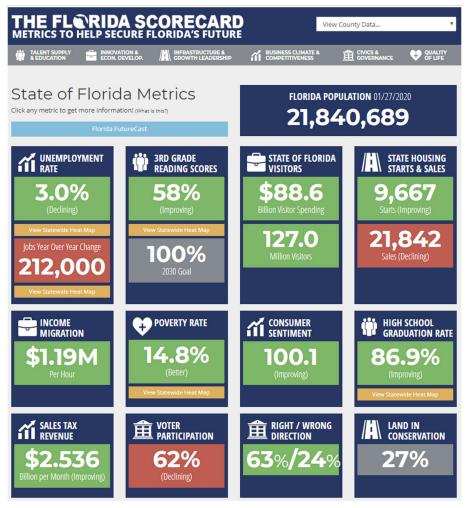
- 4 Million People, 2 Million Jobs by 2030
- Florida's Economy \$1.1 Trillion GDP (17th)
- 22 Million Residents
 - 3rd / 26M By 2030 / More Than 900/Day
- 131.4 Million Visitors In 2019 (+50M by 2030)
- Florida Created 1 Out Of Every 11 New U.S. Jobs since 2015

www.TheFloridaScorecard.org



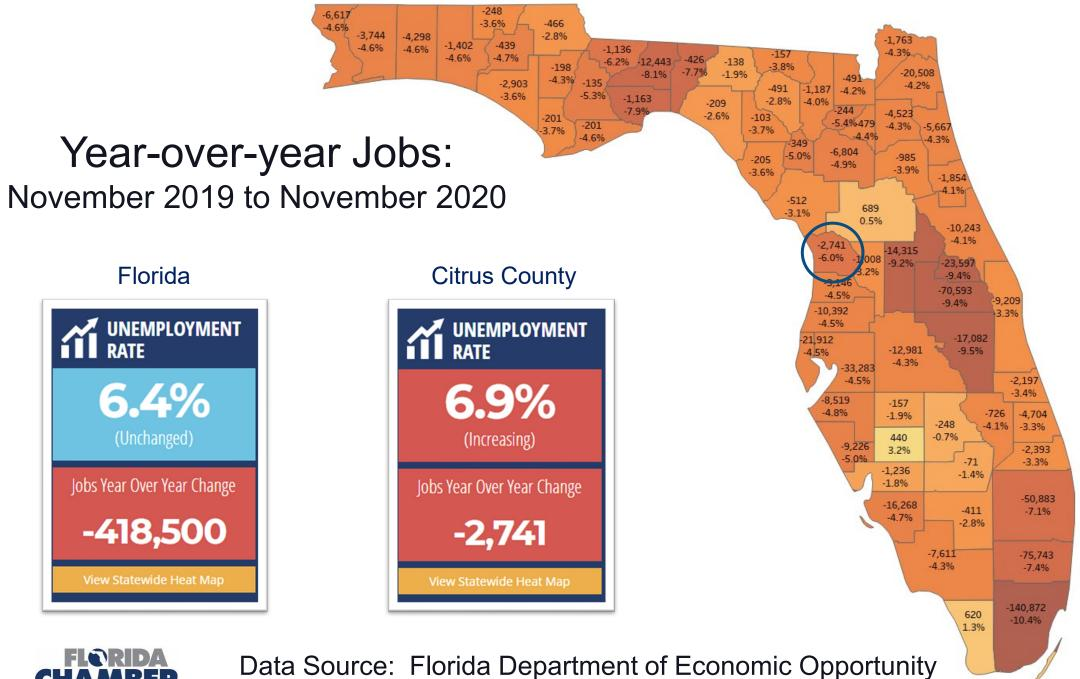
Florida's Economy Pre-COVID-19 vs. Now

The Florida Scorecard January 2020

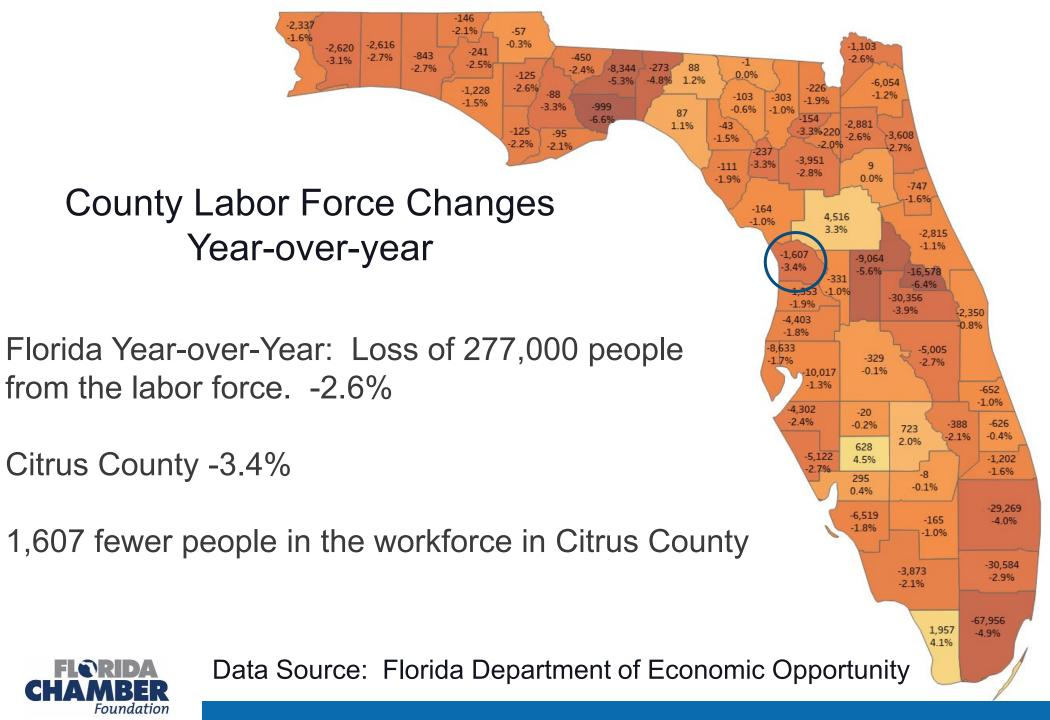




FLORIDA CHAMBER of Commerce

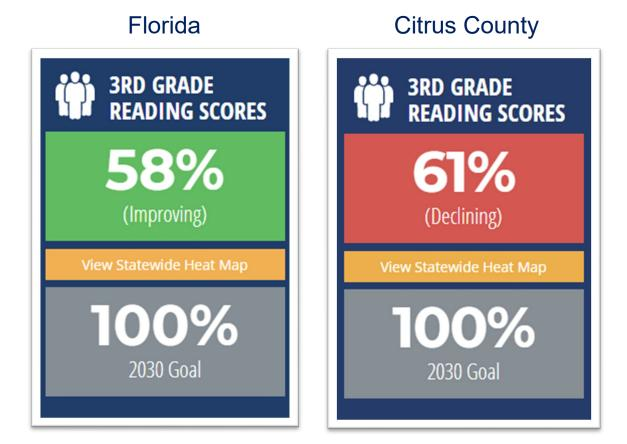


Foundation



Florida 2030 Blueprint: Improving Florida's Talent Pipeline for a Better Workforce

By 2030: 100% of Florida's 3rd graders read at or above grade level



www.FLChamber.com/Florida2030



Florida's 3rd Grade **Reading Proficiency**

91,066 3rd graders not reading at grade level


Counties with **Highest Scores**

- 78 1. St. Johns
- 2. Nassau 75
- 3. Baker 73
- 4. Santa Rosa 71
- 5. Sarasota 70
- 6. Monroe 70
- 7. Gilchrist 70
- 24. Citrus 61



Counties with **Lowest Scores** 34 1. Desoto 37 2. Gadsden 40 3. Madison 41 4. Putnam 5. Marion 44 45 6. Jefferson

7. Hendry 47



59 A

60

61

71

66

66

58

62

53

66

50

37

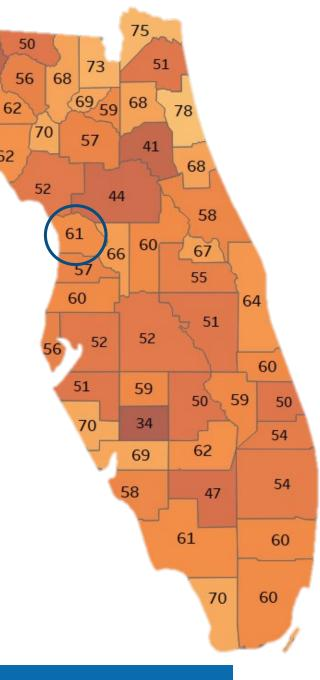
61

67

45 40

59

62



3rd Graders Not Reading at Grade Level - 2019

91,066 3rd graders not reading at grade level

1 448

837

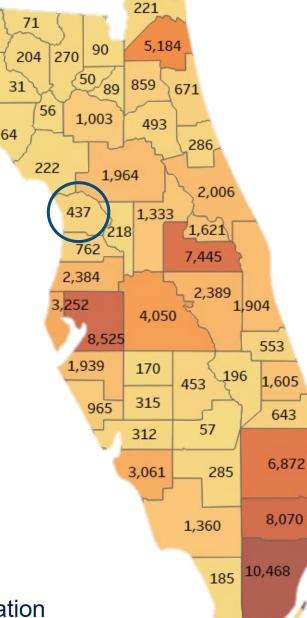
578

Counties with most 3rd graders not reading at grade level

7,445

- 1. Miami-Dade 10,468
- 2. Hillsborough 8,525 8,070
- 3. Broward
- 4. Orange
- 6,872 5. Palm Beach 437

Citrus





175

52

63

257

35

55

1,008

113

33 122

81

102

717

277

3rd Grade Reading Scores and changes from 2015-2019

Top Number: 2019 Percent of 3rd graders reading at or above grade level Bottom Number: Percentage point change from 2015-2019

19

15

15

Florida score went from 53% to 58% during this time period

71%

66%

5

66%

Top Improvements:

- 1. Charlotte
- 2. Gilchrist18
- 3. Lafayette 17
- 4. Hamilton 17
- 5. Okeechobee 16
- 6. Columbia
- 7. Holmes
- 8. Bradford 14
- 9. Baker 13

Counties whose scores declined:

-2

-2

-2

-1

-1

58%

-2

62%

10

53%

37%

-2

66%

8

50%

61%

67%

40%

17

62%

59%

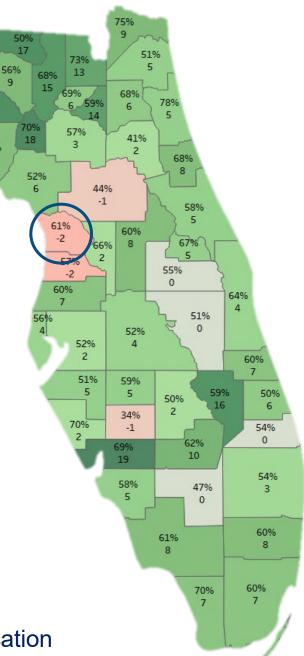
10

60%

3

61%

- 1. Citrus
- 2. Gadsden -2
- 3. Hernando -2
- 4. Jackson
- 5. Leon
- 6. Marion
- 7. Desoto



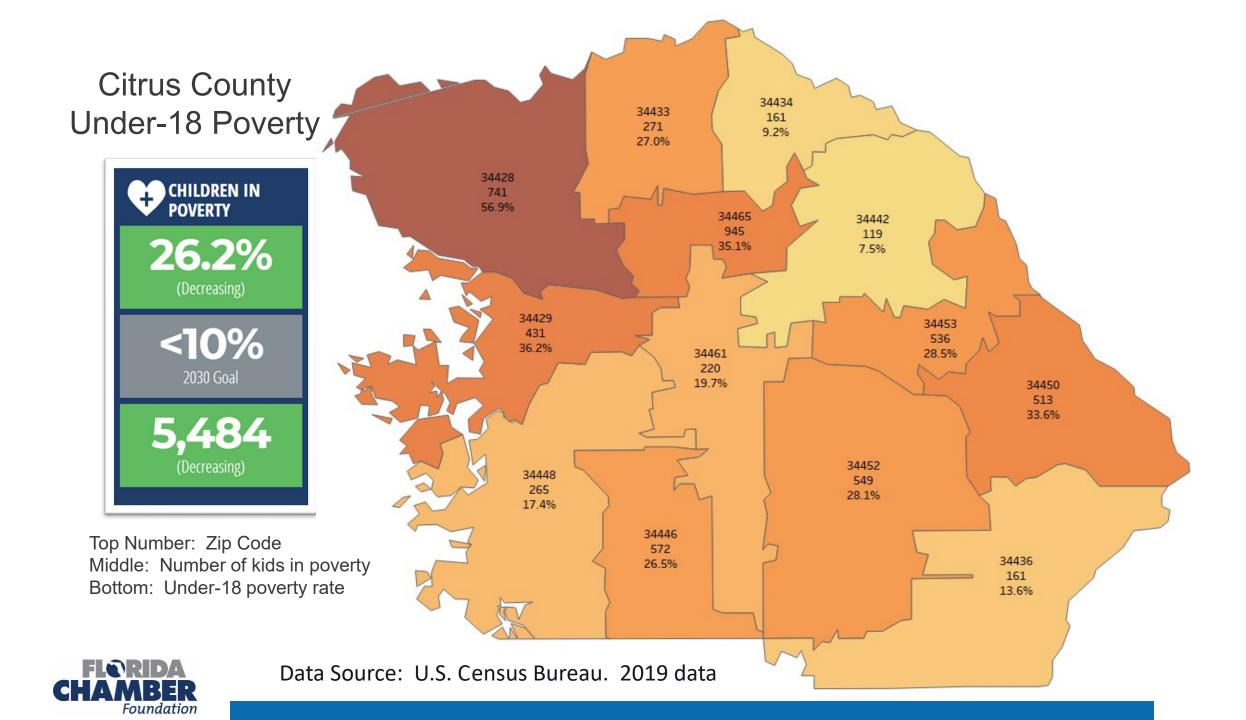


Data Source: Florida Department of Education



TheFloridaGapMap.org





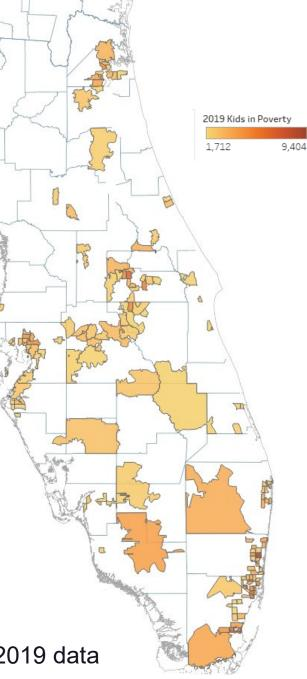
Under-18 Poverty Top 150 Zip Codes

1 3th 1

CHILDREN IN POVERTY 20.1% (Decreasing) Children (Decreasing) 829,342 (Decreasing)

415,296 kids live in poverty in these 150 zip codes.

That's 50.1% of Florida's kids living in poverty

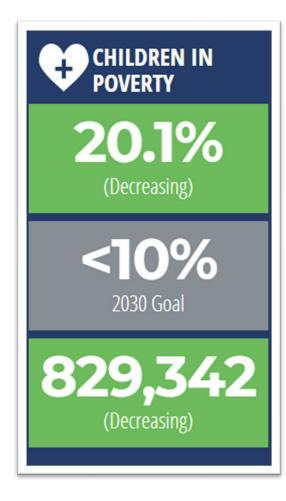




Data Source: U.S. Census Bureau. 2019 data

Florida 2030 Blueprint Goal

Cut Florida's childhood poverty in half, and ensure 100% will have a pathway out.





www.FloridaChamber.com/Florida2030

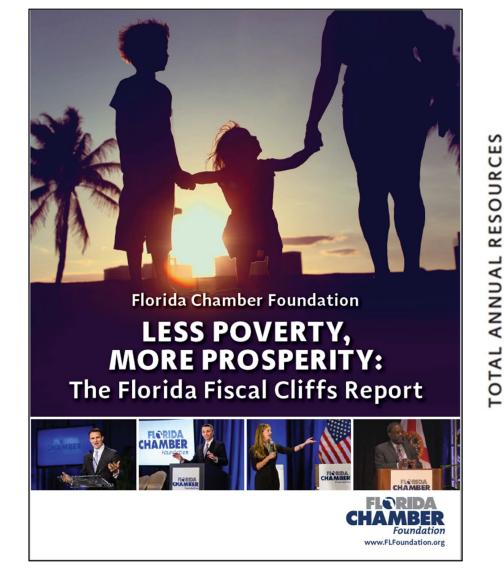
10 Root Causes of Poverty and Paths to Prosperity

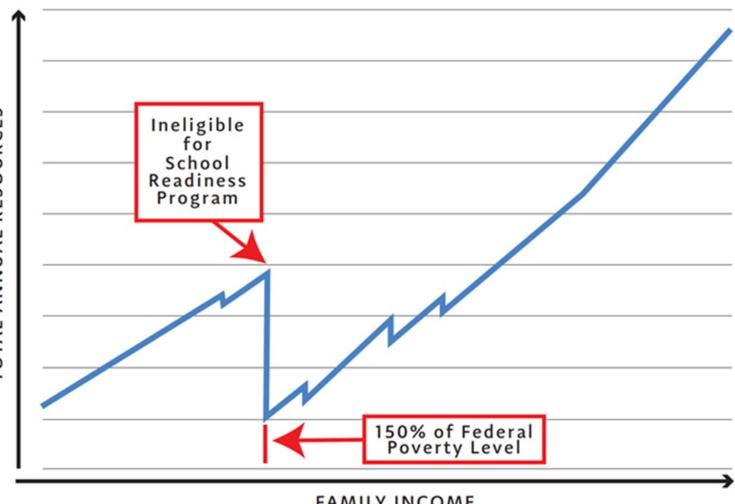


- Job Opportunities
- Education / Training
- Housing
- Transportation
- Health
- Food Security
- Child & Family Care
- Safety
- Justice
- Agency-Community Voice



The Florida Chamber Foundation Fiscal Cliffs Report (\$9/hr v.s. \$25/hr)





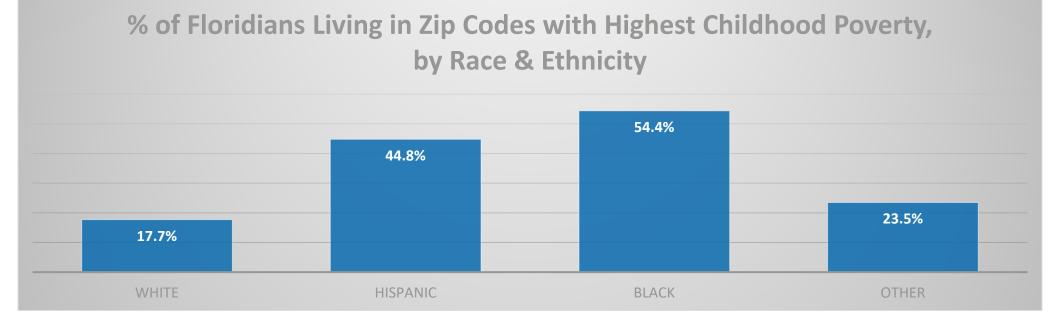
FAMILY INCOME



www.FloridaChamber.com/ProsperityReport

Impact on Equality of Opportunity for Floridians

Even for those above the poverty level in these 150 zip codes, the impact of heightened levels of childhood poverty in these communities inhibits the opportunities afforded to the next generation of Floridians growing up there. The impact of this is most harshly felt by Black and Hispanic Floridians. <u>A majority of Florida's 3.2 million Black residents live in these zip codes where childhood poverty is most prevalent, and a Black Floridian is three times more likely than a White Floridian to live in one of these 150 zip codes. Black Floridians are more than twice as likely to live below poverty level than White Floridians.</u>





Data Source: American Community Survey, US Census Bureau

Comprehensive R Dashboard E

0

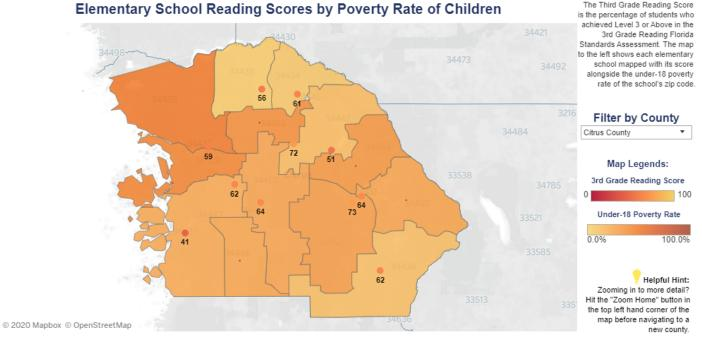
Reading Scores by Explore the Map Elementary School



Florida Chamber Foundation Prosperity Initiative

Each orange dot shows the 3rd grade reading score for the school in that zip code.

Each zip code is colorcoded by Under-18 Poverty Rate.



Haas Center

Third grade reading scores are available below for each of the elementary schools in the county. Scroll down to see all of the school listings.

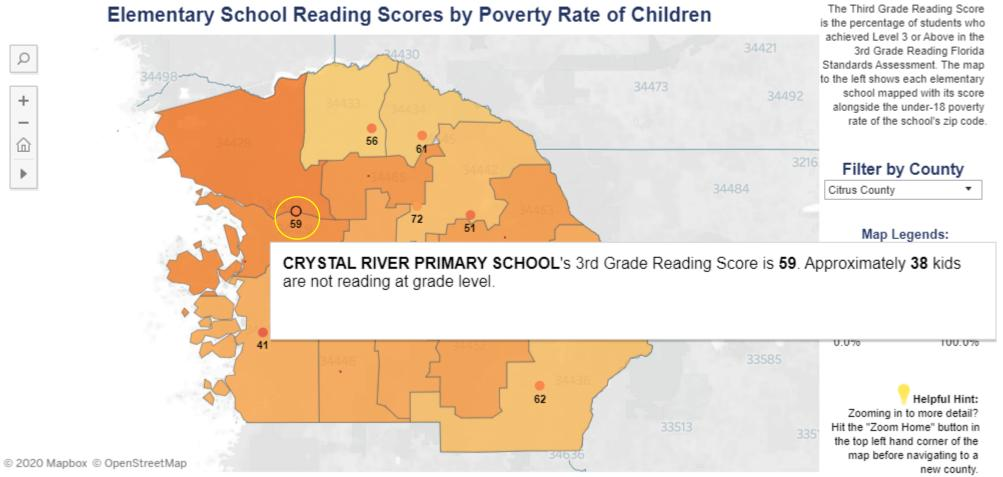
Elementary School Reading Scores in Citrus County

School Name	Kids Not Reading At Grade Level	Third Grade Reading Score
CENTRAL RIDGE ELEMENTARY SCHOOL	46	61
CITRUS SPRINGS ELEMENTARY SCHOOL	53	56
CRYSTAL RIVER PRIMARY SCHOOL	38	59
FLORAL CITY ELEMENTARY SCHOOL	25	62
FOREST RIDGE ELEMENTARY SCHOOL	30	72
HERNANDO ELEMENTARY SCHOOL	59	51





Florida Chamber Foundation Prosperity Initiative



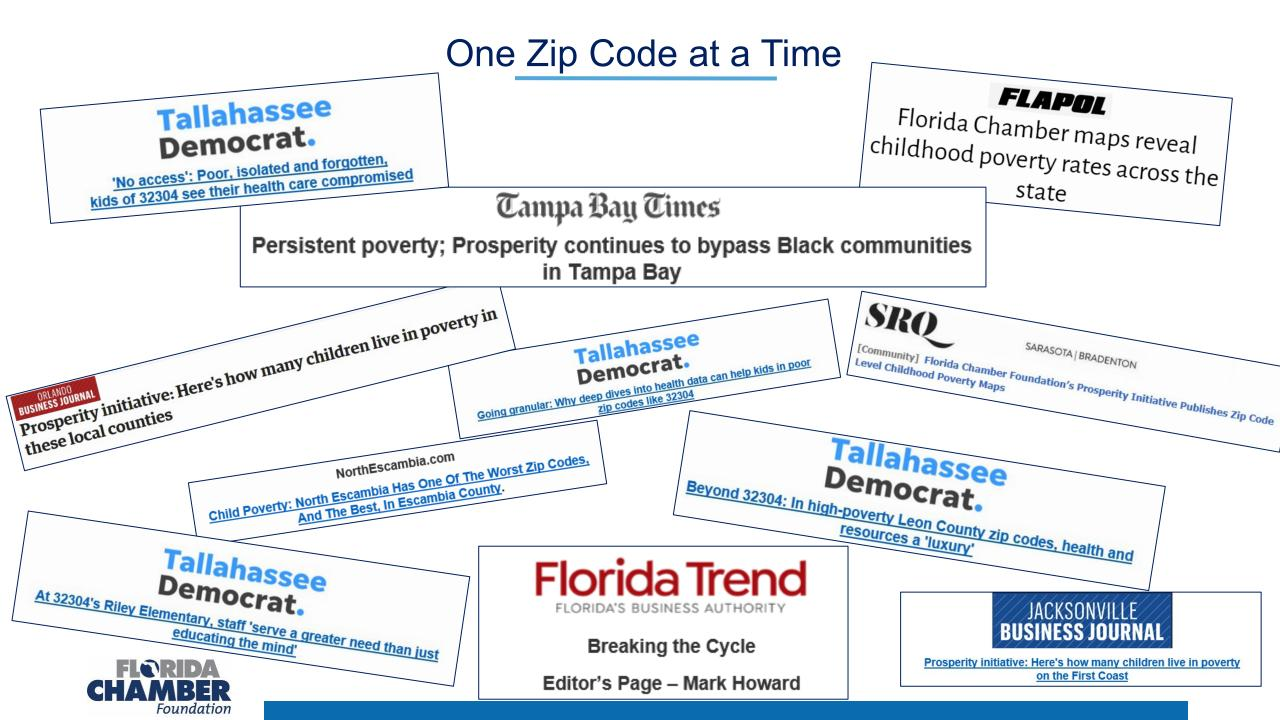


Citrus County Elementary Schools

Third grade reading score: Percentage of students who achieved Level 3 or above on the Florida Department of Education 3rd Grade Reading Standards Assessment.

School Name	Percentage of Students at Level 3 or Above	Number of Students Below Level 3 - Not Reading at Grade Level	Zip Code
CENTRAL RIDGE ELEMENTARY SCHOOL	61	46	34434-7400
CITRUS SPRINGS ELEMENTARY SCHOOL	56	53	34433-5000
CRYSTAL RIVER PRIMARY SCHOOL	59	38	34428-4469
FLORAL CITY ELEMENTARY SCHOOL	62	25	34436-0340
FOREST RIDGE ELEMENTARY SCHOOL	72	30	34442-5121
HERNANDO ELEMENTARY SCHOOL	51	59	34442-5055
HOMOSASSA ELEMENTARY SCHOOL	41	32	34448-3821
INVERNESS PRIMARY SCHOOL	64	37	34452-4602
LECANTO PRIMARY SCHOOL	64	44	34461-7551
PLEASANT GROVE ELEMENTARY SCHL	73	30	34452-5747
ROCK CRUSHER ELEMENTARY SCHOOL	62	38	34448-1300
	61%	437 Students	



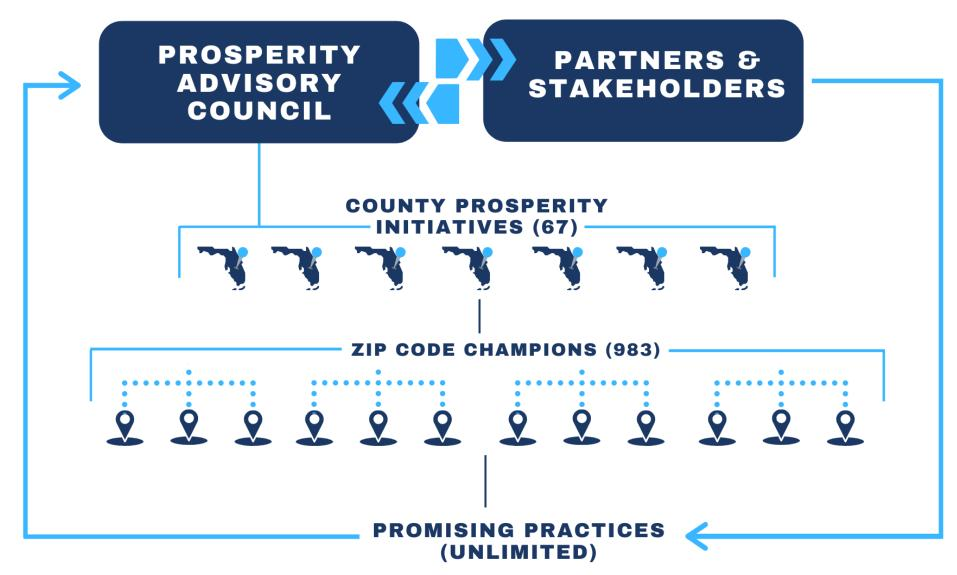




- Always putting the long-term ahead of the short-term.
- Expect setbacks, naysayers and criticisms.
- Remember that awareness <u>really</u> matters!
- Private sector best practices are more efficient and effective than stand-alone government solutions.



Prosperity Citrus





PROMISING PRACTICES



www.FloridaChamber.com/PromisingPractices

Foundation



ECONOMIC OUTLOOK AND JOBS SOLUTION SUMMIT

Register your entire management team TODAY!

JANUARY 28, 2021 A Virtual Event, 1:00-4:00pm EST

Registration deadline: Tuesday, January 26th



<u>REGISTER HERE</u>: www.flchamber.com/EconomicOutlook

SPONSORSHIP OPPORTUNITIES: Contact Aaron Kinnon, akinnon@flfoundation.org



Download this presentation here www.FLChamber.com/CitrusCounty