

Uniting Business for Good

An Updated Look At Building America's Best Workforce

FLORIDA CHAMBER of Commerce

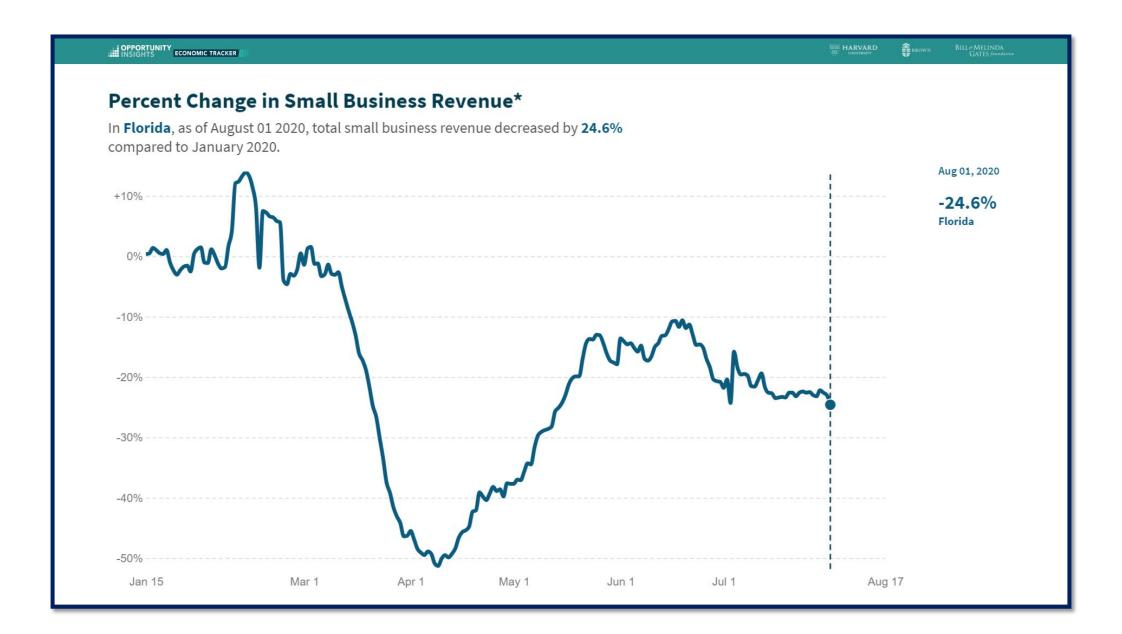
August 20, 2020

Job Loss by Category: June 2019 to June 2020

Industry	Job Change	Percent of Industry
Total – All Industries	-541,800	-6.1%
Leisure & Hospitality	-268,400	-21.5%
Professional & Business Services	-87,500	-6.3%
Trade, Transportation & Utilities	-64,700	-3.6%
Education & Health Services	-41,500	-3.5%
Other Services	-34,700	-9.8%
Manufacturing	-13,100	-3.4%
Financial Activities	-7,400	-1.3%
Construction	4,600	+0.8%









Small Business Category	Revenue Change from January to August 1				
All U.S.	-18.6%				
All Florida	-24.6%				
Education & Health Services	-25.6%				
Leisure & Hospitality	-47.85				
Retail & Transportation	-19.0%				



Data Source: Opportunity Insights Economic Tracker

Small Business Revenue by Zip Code Income Group	Change – January to August 1, 2020				
Overall Florida	-24.6%				
Low Income	-16.3%				
Middle Income	-27.8%				
High Income	-26.1%				



Data Source: Opportunity Insights Economic Tracker

The Florida 2030 Blueprint

Largest Economy In The World

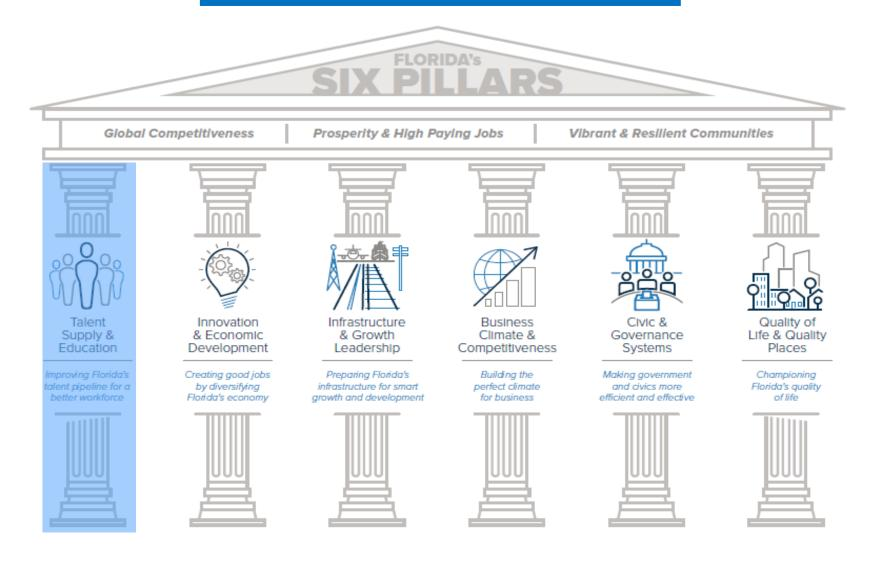
17th —— 10th



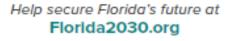


www.Florida2030.org

The Florida 2030 Blueprint

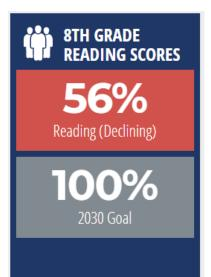








Talent Matters: TheFloridaScorecard.org







Improving Florida's talent pipeline for a better workforce

>80% of Florida's workforce has essential employability skills

>60% of Floridians 25-64 have a high-value postsecondary certificate, degree, or training experience

95% of entering **high school** students graduate within 4 years


100% of Florida 8th graders read & perform math at or above grade level

100% of Florida 3rd graders read at or above grade level

100% of children are ready for kindergarten



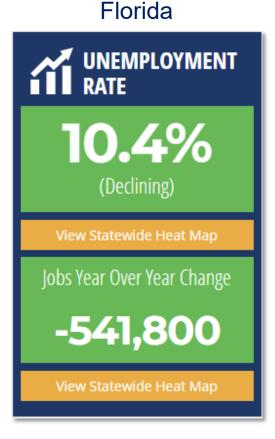




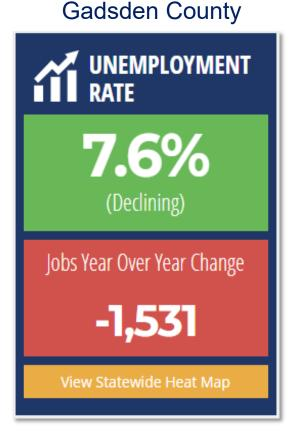


Why Improving Florida's Talent Pipeline Matters







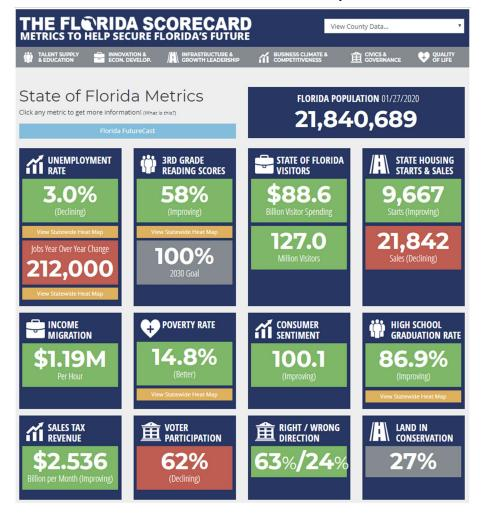




TheFloridaScorecard.org

Florida's Economy Pre-COVID-19

The Florida Scorecard January 2020













COVID-19 is Accelerating Change

"Technology that would have taken 10-years to be widely adopted by the public will now be completed in 3-5 years"

Mark Wilson, President & CEO, Florida Chamber of Commerce

				1		r		
CLOSING ACHIEVEMENT GAPS AND HEALTHY SCHOOLS	PAGE	GOVERNOR'S FUND	FDOE'S 10% OF K-12 FUND	200	ILD CARE FUND			
First Responders and Health Care Workers	95			\$	44,000,000			
Emergency Child Care Relief Grants	96			\$	55,047,450			
High-Quality Reopening Support Grants	97			\$	16,905,385			
Successful Transition to Kindergarten	98			\$	20,900,825			
PreK-3 Progress Monitoring and Data Info	102		\$ 20,000,000					
Upskill Highly Effective Reading Co			l's		100			
Capacity Building for Reading Supplemen	NH	ealth and Safety	Protective Me	asur	29	120		Reimbursement
Ensuring High Quality Region Read		cultif and surety	Trottetave wie	азин	-3	120		Heimbursement
Ensuring the B.E.S.T. Currice m for Telehealth					-	121	\$	2,000,000
Summer Recovery	_					121	7	2,000,000
Additional Strategies to Supart Sun Instruction	al o	ntinuity Dlane				122	100	
Rapid Credentials	11 .01	itility Plans				122		
Pathway to Job Market Dashbo	112	\$ 2,500,000					-	
CTE Equipment	113	\$ 10,900,000						
Free SAT/ACT	114		\$ 8,000,000					
Civic Literacy	115	\$ 1,000,000				Ī		
Supplemental H on and Safety Protective Measures	120	Reimbursement						
Telehealth	121	\$ 2,000,000						
Instructional Continuity Plans	122		\$ 8,000,000			İ		
Virtual Safety Net	123		\$ 5,000,000					
Teacher Training on Virtual Learning Management Systems	124		\$ 250,000					
TOTAL		\$ 120,400,000	\$ 76,250,000	\$	136,853,660			
ORIGINAL ALLOCATION		\$ 173,585,880	\$ 77,024,785	\$	223,605,188			
TO SAFETY NET RESERVE FUNDS		\$ 53,185,880	\$ 774,785	\$	86,751,528			
SAFETY NET RESERVE FUNDS	PAGE	GOVERNOR'S FUND	FDOE'S 10% OF K-12 FUND	CH	ILD CARE FUND			
Ensure Scholarships for Low-Income Students	128	\$ 30,000,000						
Private School Stabilization Grant Funds	129	\$ 15,000,000				Ī		
TOTAL		\$ 45,000,000	Ś -	Ś		Ť		
TOTAL SAFETY NET RESERVES	9	\$ 53,185,880	\$ 774,785	\$	86,751,528			
RESERVE BALANCE		\$ 8,185,880	*,		86,751,528			
			FLORIDA DEPARTA	MENT O	DF J			



136 S. Bronough Street Tallahassee, FL 32301 Phone: (850) 521-1200 Fax: (850) 521-1203

www.floridachamber.con

May 1st, 2019

The Honorable Ron DeSantis Governor of the State of Florida The Capitol, PL 05 Tallahassee, Florida 32399

RE: Please sign HB 23, relating to Telehealth

Dear Governor DeSantis:

Florida is expected to welcome almost 5 million new residents by 2030, growing the population of individuals that will need access to high-quality, affordable health care. HB 23 defines telehealth and authorizes its use in Florida to provide health care to those underserved Floridians who live in rural areas of the state and help others with reduced patient expenses.

HB 23 by Representative Clay Yarborough, which was companion legislation to SB 1526 by Senator Gayle Harrell, was passed with bipartisan support in the House and Senate. The Florida Chamber considers this legislation one of its top priorities and the issue has been included in the 2019 Florida Business Agenda. With your support, HB 23 will:

- Allow Florida-licensed health care practitioners or registered out-of-state-health care providers to
 provide health care-related services using telehealth; and
- . Outlines a standard of care to provide safe, high-quality and affordable medical care across Florida

By signing this important piece of legislation, you have an opportunity to increase access to high-quality, affordable healthcare for our state's growing population. The Florida Chamber, our partners in this effort and our 139,000 grassroots members urge you to sign HB 23. Thank you for your consideration and your efforts to promote a pro-jobs agenda that makes Florida a more competitive state.

Regards,

Frank CWalle III

Frank C. Walker, III
Vice President of Government Affairs

CC: Bob Grammig, Chair, Florida Chamber of Commerce
Mark Wilson, President & CEO, Florida Chamber of Commerce
David Hart, Executive Vice President, Florida Chamber of Commerce

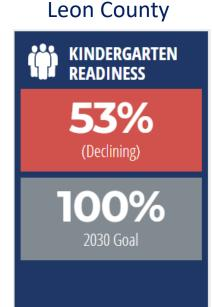
Securing Florida's Future



Florida 2030 Blueprint: Improving Florida's Talent Pipeline for a Better Workforce

By 2030: 100% of children are ready for kindergarten














Florida 2030 Blueprint: Improving Florida's Talent Pipeline for a Better Workforce

By 2030, 100% of Florida's 3rd graders read at or above grade level









Florida Business Alliance for Early Learning



Talent Matters – Always Has, Always Will











www.FloridaChamber.com/FoundationResearch

Florida should align Policy and Systems to Workforce Needs

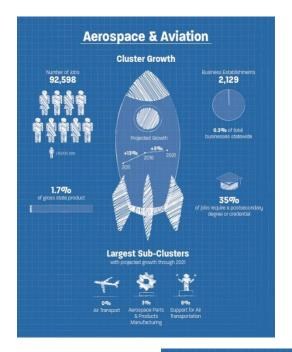


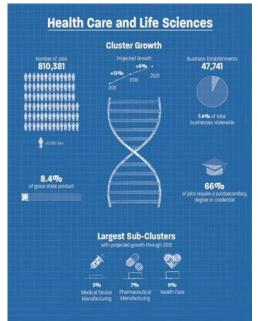





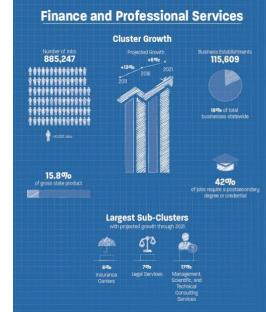
Aligning workforce systems (supply) with industry needs (demand) helps secure Florida's Future and keep the momentum going.

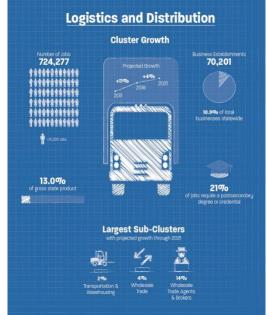
















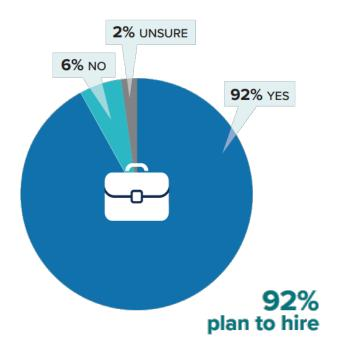
Florida 2030 Workforce Research Says...



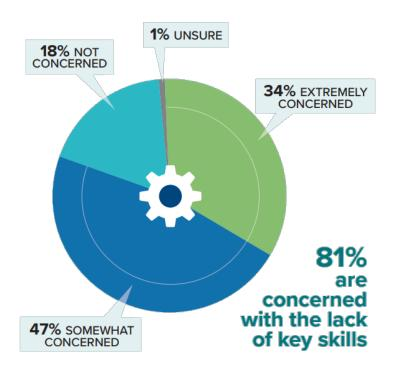
www.FLChamber.com/FloridaWorkforce2030

Job Creators Identified Workforce Priorities

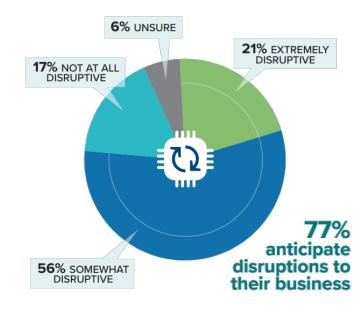
Over the next year, do you expect to hire new employees in Florida?



How concerned are you about the lack of key skills (employability skills, soft skills, digital skills) as a threat to your business?



How disruptive do you think changes in core technologies, workforce generational shifts, or artificial intelligence will be for your business over the next 10 years?





www.FLChamber.com/FloridaWorkforce2030

1. Career pathways focused on industry needs

- Upskilling
- Middle and High School Programs





2. Work-based learning

- Internships
- Apprenticeships
- Industry certification
 Upon Graduation









3. Equity Gaps

- Educational
 Attainment
- Labor Participation







4. Scalable Training Programs

- Digital Training
- Tuition
 Reimbursement





5. Data Informed Policy Decisions

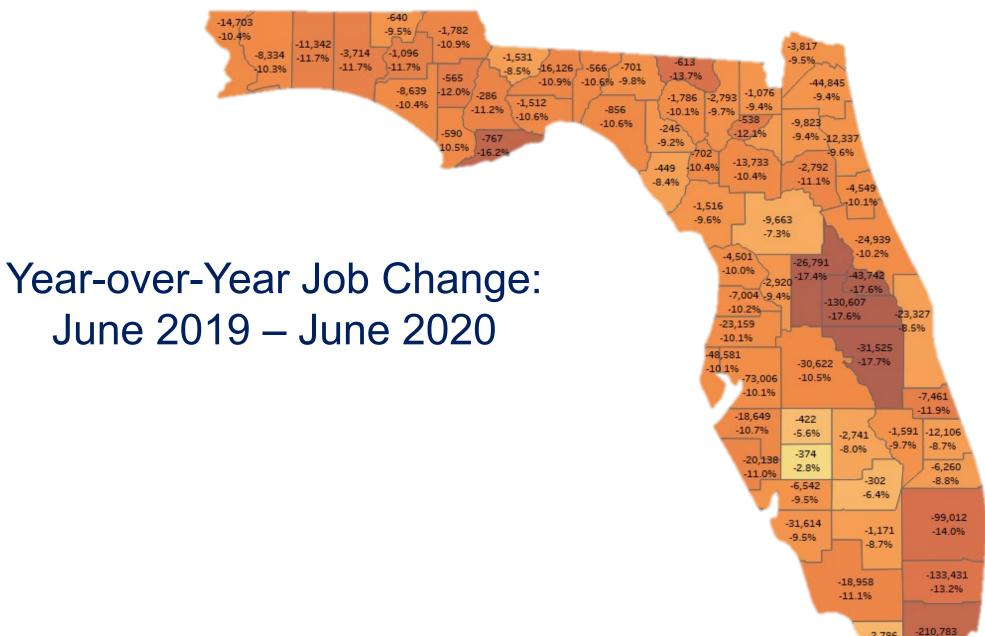


- Florida Department of Education
- Florida Department of Economic Opportunity









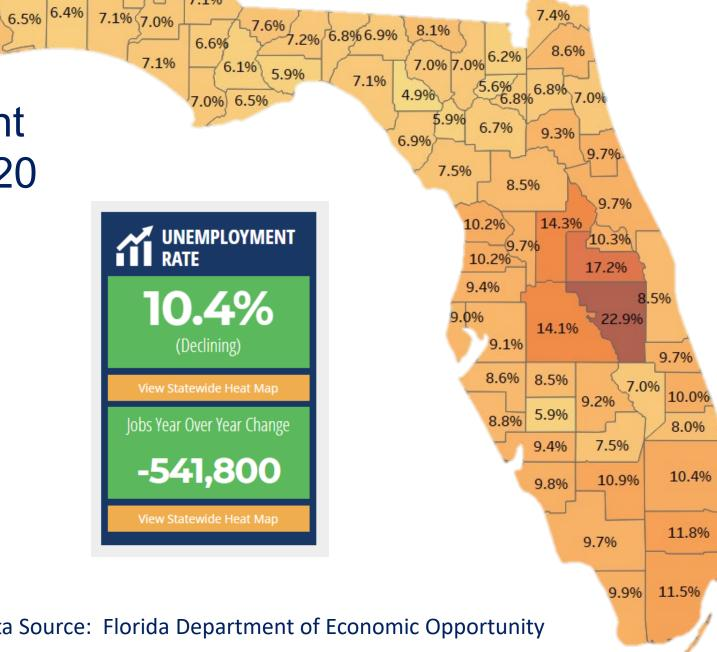
-15.8%



Data Source: Florida Department of Economic Opportunity

Unemployment Rate: June 2020

7.9%





Data Source: Florida Department of Economic Opportunity

7.1%

Number of People Who are Unemployed

10,917

5,045 5,829

2,128

624

5,662

1,366 10,191 347

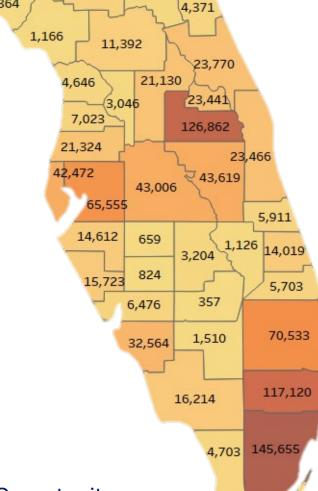
556

791

148

277





2,888

6,921

2,294

681

231

8,531

40,348

338

126

1,203 1,946

382



Data Source: Florida Department of Economic Opportunity





LEARN MORE ABOUT THE PROSPERITY INITIATIVE

BE PART OF THE SOLUTION



What is the Under 18 Poverty Rate in Your County?

The Florida Chamber Foundation's Prosperity Initiative is uniting Florida's business community to implement long-term solutions that provide economic opportunity for all Floridians, regardless of what zip code they live in.

As we work toward our goal of reducing the number of children in poverty to less than 10% and creating pathways to prosperity for 100%. It's important we know where to best focus our efforts.

870,505 children live in poverty in Florida. How many of these children live in your zip code?

The Florida Prosperity Initiative is looking at private sector best practices at the zip code level so we can learn from one another and help plant the same seeds in other zip codes.

Choose your county below to download a county map that illustrates the poverty rates broken down by zip code.

If you would like be part of the solution of ending childhood poverty in Florida, join the Prosperity Initiative



Replacing Poverty With Prosperity Through Workforce Training

- Florida has over 22,000,000 residents and over 10,000,000 Floridians in the workforce
- Unfortunately, Florida has approximately 3,000,000 residents in poverty of which 900,000 are children.
 - 50% of Florida's children living in poverty are in 15% (150 of 983) of Florida's zip codes.
- According to Florida Chamber Foundation research, Florida has approximately 700,000
 Floridians with disabilities who want to and/or are able to work.

With 266,400 jobs looking for people, let's remember to include those in poverty and those with disabilities as they are an important solution to Florida's future.



Top 150 Under-18 Poverty Zip Codes

More than half of Florida's Child Poverty

In these Zip Codes are:

59.9% of Florida's Black Population in Poverty

54.4% of Florida's Black Population

50.1% of Florida's Under-18 Poverty

35.7% of Florida's White, non-Hispanic, Population in Poverty

30.6% of Florida's Total Population

25.2% of Florida's White, non-Hispanic, Population



Data Source: U.S. Census Bureau American Community Survey

2020 Virtual Future of Florida Forum



Relaunch & Reimagine Florida's Future Stronger Together, Reuniting Business For Good

Tuesday, October 20 – Thursday, October 22 1 – 4 p.m. EDT Each Day

Register at www.FloridaChamber.com/Events





Uniting Business for Good

An Updated Look At Building America's Best Workforce

August 20, 2020

Download this presentation at www.FlChamber.com/building-Americas-best-workforce

