

RELAUNCH FLORIDA




Uniting Business for Good





Enterprise Florida BOD June 11, 2020

Florida Chamber Foundation 50 Years of Securing Florida's Future



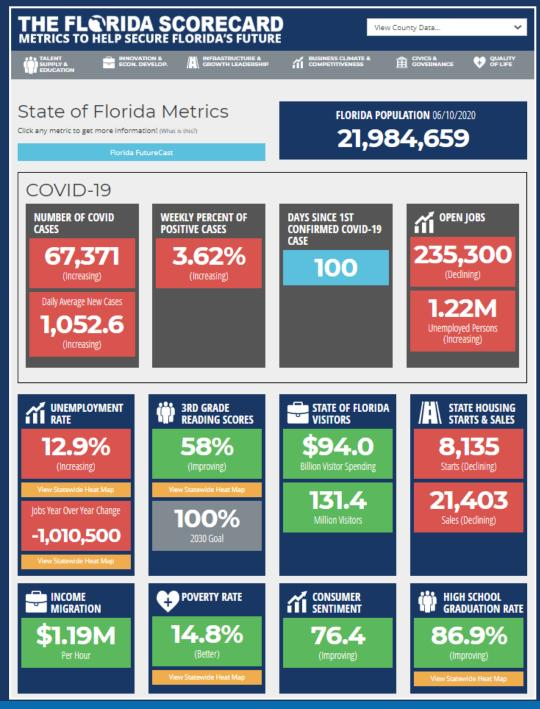


FLORIDA



www.theFloridaScorecard.org

- New COVID-19 info for Florida and Counties
- Florida is a \$1.11 Trillion Economy (17th).
- Income Migration of \$1.19 million/hour
- 131.4 million visitors in 2019
- 14.5 million international Visitors
- Data for all 67 Florida Counties





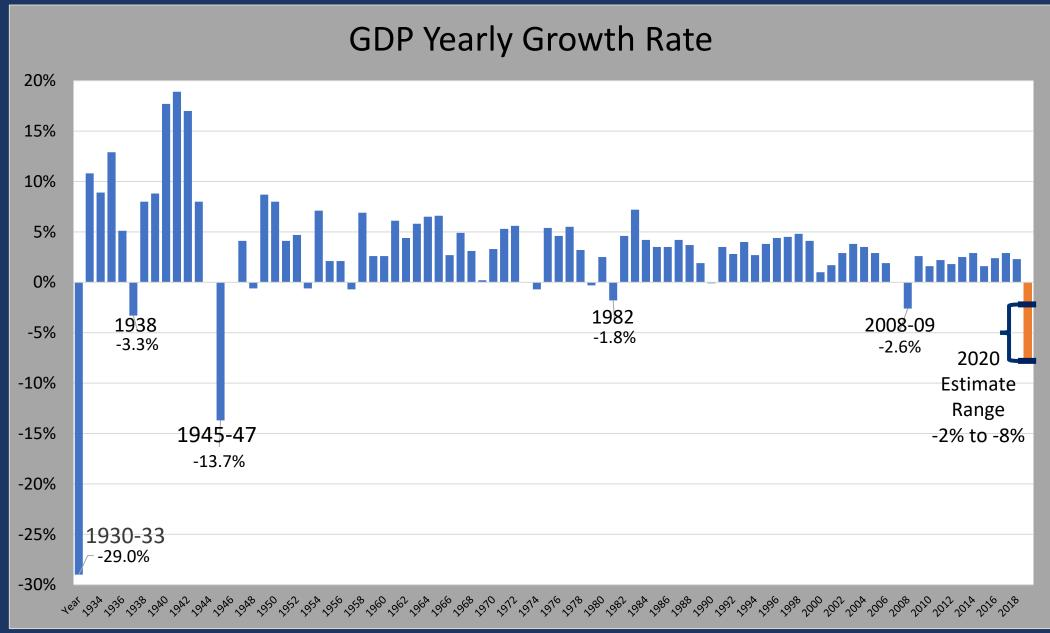
COVID-19 Situation: Florida versus New York State (June 10, 2020)

State	Positive Cases	Hospitalized	Deaths
Florida	67,331	11,345	2,801
New York	380,156	89,995	24,404

Job Loss by Category: April 2019 to April 2020

Industry	Job Loss	Percent Loss	
Total – All Industries	-1,010,500	-11.3%	
Leisure & Hospitality	-520,200	-41.5%	
Trade, Transportation & Utilities	-145,100 -8.1%		
Professional & Business Services	-117,400	-8.5%	
Education & Health Services	-90,600	-6.8%	
Other Services	-61,700	-17.5%	
Manufacturing	-24,900	-6.5%	
Financial Activities	-17,100	-2.9%	
Construction	-900	-0.2%	







State Sales Tax Receipts by Industry

Data Source:
Florida
Department of
Revenue



Rank	Category	Annual Avg Receipts 2018-19 \$Billion	Avg Percent 2018-19
1	Automotive Dealers	4.00	14.4%
2	General Merchandise Stores	3.71	13.3%
3	Restaurants and Catering Services	2.74	9.8%
4	Lease or Rental of Commercial Real Property	1.91	6.8%
5	Hotel/Motel Accommodations	1.72	6.2%
6	Food & Beverage Stores	1.34	4.8%
7	Building Materials Dealers	1.31	4.7%
8	Wholesale Dealers	1.09	3.9%
9	Amusement & Recreation Services	1.05	3.8%
10	Apparel & Accessory Stores	1.01	3.6%
11	Manufacturing	0.75	2.7%
17	Consumer Electronics, Computers, Music Stores	0.63	2.3%
18	Home Furniture, Furnishings & Equipment	0.59	2.1%
19	Utilities, Electric, Gas, Water, Sewer	0.56	2.0%
20	Rental of Tangible Personal Property	0.41	1.5%
21	Automotive Accessories & Parts	0.37	1.3%
22	Automobile Repair & Services	0.35	1.2%
	Total	23.55	84.4%