

RELAUNCH FLORIDA

Uniting Business for Good





Local Chamber Webinar #9: May 26, 2020

Today's "Relaunch Florida" Agenda

- I. Welcome and What to Expect Today
 - a) COVID-19 Global Data and Tracking Your County
 - b) #ChamberStrong
 - c) Impending Frivolous Lawsuits and Fighting Back
 - d) Upcoming Webinars You Can Join
- II. Florida Chamber Survey Results
- III. Mark Wilson:

Relaunch Florida Framework and Phasing Update

- IV. Dr. Jerry Parrish:
 - Health and Economic Data and Analysis
- V. Open Discussion and Q&A



I. Welcome and What to Expect Today

- Purpose of today's webinar
- What you told us
- How to track your county's daily trends
- Florida's Prosperity Initiative and the business response to early learning and COVID-19
 - FLORIDA CHAMBER of Commerce

- Protecting Florida's business from frivolous COVID-related lawsuits
 - Q&AO How to ask questions

Big Week Ahead

- "Governor Ron DeSantis to Make a Major Announcement in Miami"
 - Press release says noon today at the Public Library
- Short term rentals 42 counties and climbing!
- April "Florida Revenue" Numbers Should be in be on the lookout
- Space X "Re" Launches Humans Again TOMORROW afternoon (weather permitting)
- Florida Cabinet Meets THIS Thursday
- WSJ Article on Employer Testing Watch List

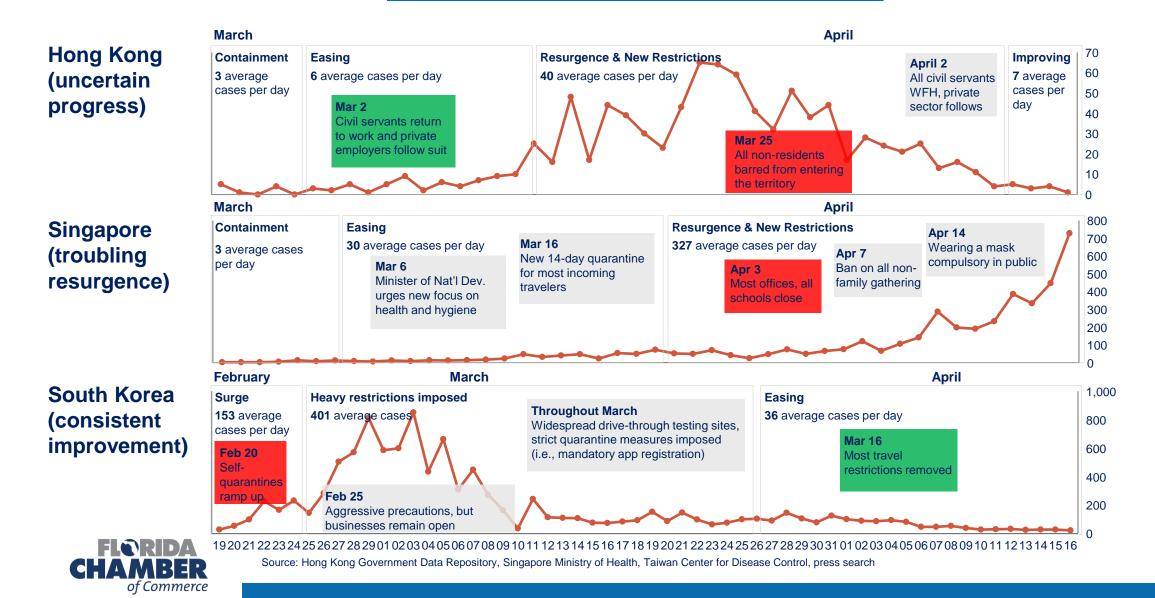


188 Nations/Territories – 14 Million Annual Visitors

Total Confirmed 5,518,905	Arctic Ocean	Arctic Ocean 🔲 🧮 🕮	Global Deaths 346,700	US State Level Deaths, Recovered
	Period and a second sec	Ruite .	98,223 deaths US	29,229 deaths, 64,280 recovered New York US
Confirmed Cases by Country/Region/Sovereignty			36,996 deaths United Kingdom	11,147 deaths, 25,253 recovered New Jersey US
1,662,768 US			32,877 deaths Italy	6,416 deaths, recovered Massachusetts US
374,898 Brazil 362,342 Russia	NORTH O CUROPE	22 1	28,460 deaths France	5,241 deaths, 33,168 recovered Michigan US
262,547 United Kingdom	North North	North	26,834 deaths Spain	5,148 deaths, 40,911 recovered Pennsylvania US
235,400 Spain	North Pacific Ocean	Pacific Ocean	23,473 deaths Brazil	4,885 deaths, recovered Illinois US
230,158 Italy		£ .	9,334 deaths	3,767 deaths, recovered
183,067 France			Belgium	California US
180,802 Germany			8,323 deaths	3,742 deaths, 7,127 recovered Connecticut US
157,814 Turkey	AMERICA		Germany Global Deaths Global Recovered	US Deaths, Recovered
146,376 India		AUSTRALIA		
139,511 Iran	South Ocean Pacific Ocean			
123,979 Peru	Ocean Atlantic Ocean			
87,122 Canada				
84,102 China				
74,795 Saudi Arabia		+		
73,997 Chile	Southern Ocean	Esri, FAO, NOAA		
71,105 Mexico	Cumulative Confirmed Cases Active Cases Incidence Rate Case-Fatality Ratio Testing Rate Hospitalization Rate	ESTI, FAO, NOAA		
Admin0 Admin1 Admin2	Lancet Inf Dis Article: Here, Mobile Version: Here,		1м –	
Last Updated at (M/D/YYYY)	188 Lead by JHU CSSE. Technical Support: Esri Living Atlas team and JHU APL. Financial Support: JHU and NSF. this blog. Contact US.	. FAQ. Read more in	0 Feb Mar	Apr May
5/26/2020, 7:32:38 AM	countries/regions Data sources: WHO, CDC, ECDC, NHC, DXY, 1point3acres, Worldometers.info, the COVID Tracking Project ((testing and	Confirmed Logarithmic Daily Cas	es
CHAMBER		. –		

of Commerce

Every Florida Community is Unique We Must Get This Right



Coronavirus job losses could total 47 million, unemployment rate may hit 32%, Fed estimates

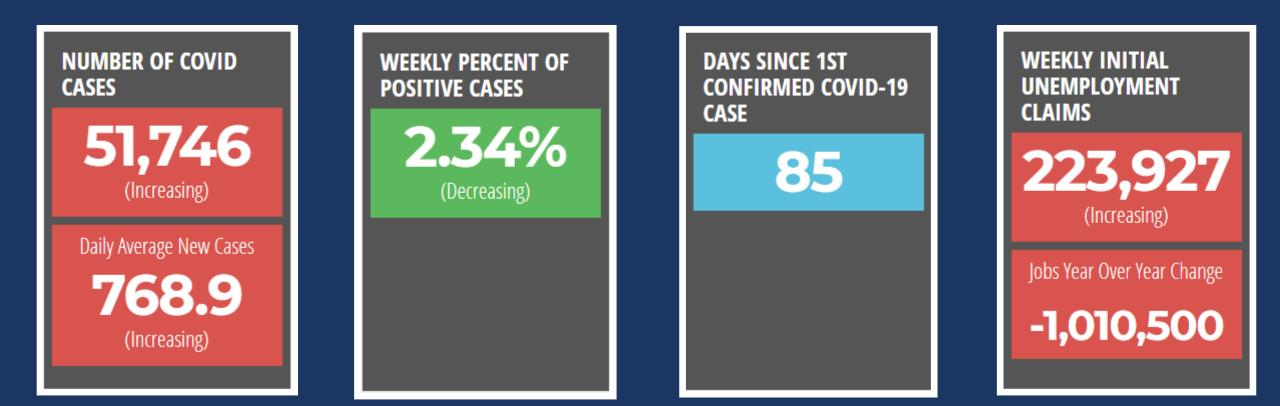
Millions of Americans already have lost their jobs due to the coronavirus crisis and the worst of the damage is yet to come, according to the Federal Reserve. Brazil ?What shape ?



COVID-19 Scorecard Tracker

View County Data...

۳





Share with your team at TheFloridaScorecard.org

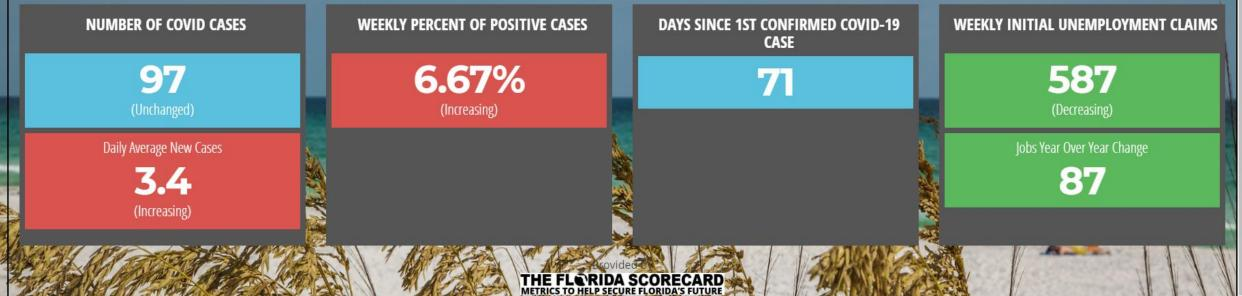
CHAMBER RESOURCES ABOUT THE AREA MEMBERSHIP

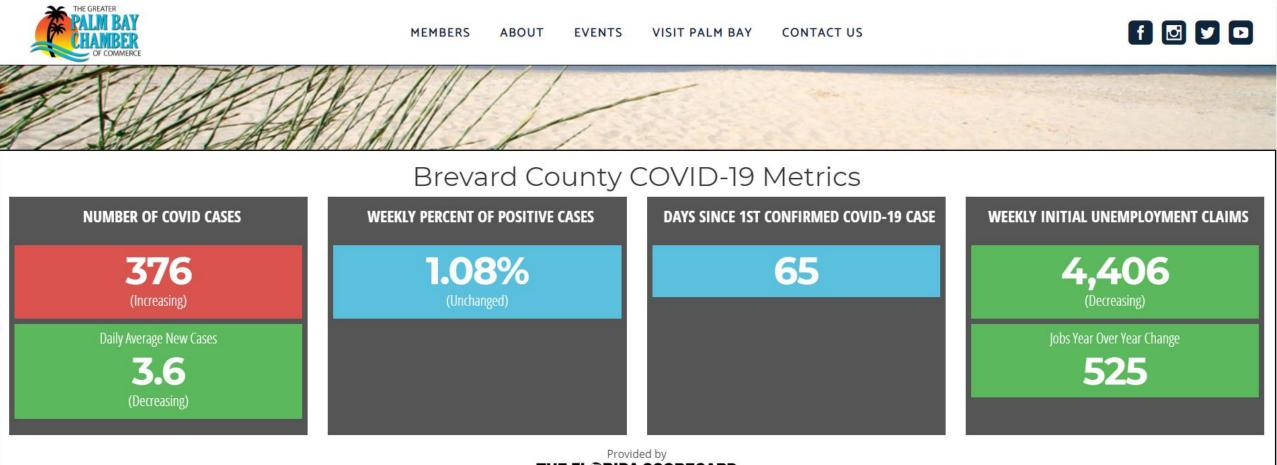


CALENDAR NEWS DIRECTORY PROGRAMS & EVENTS

COVID-19 Resource Page

Walton County COVID-19 Metrics



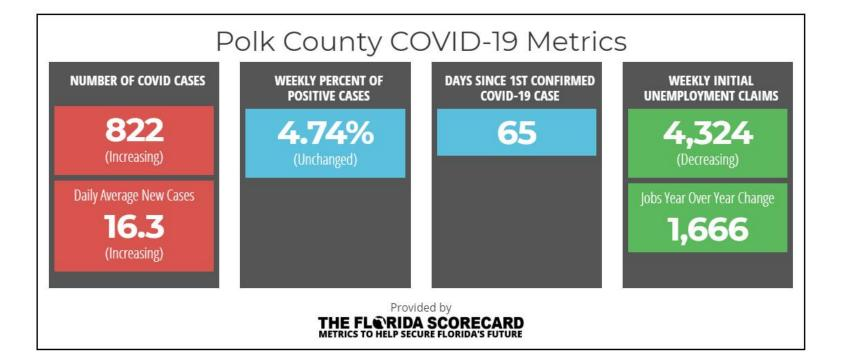


THE FLORIDA SCORECARD METRICS TO HELP SECURE FLORIDA'S FUTURE



VISIT LIVE WORK EVENTS CHAMBER BUSINESS SEARCH BLOG PHOTO LIBRARY COVID-19

COVID-19 Resources







Welcome	Business Directory -	Visit Destin-	Live, Work & Relocate -	Events-	News & Media-	About the Chamber-

Upcoming Events

Destin Chamber Golf Tournament

Oct 1 Destin Chamber's Annual Golf Tournament Sponsored by Renasant Bank

> Emerald Bay Golf Club 4781 Clubhouse Dr. Destin, FL 32541

Destin Chamber Golf

Local COVID-19 Data

Jobs Year Over Year Change

166

Okaloosa County COVID-19 Metrics NUMBER OF COVID CASES 1844 (Unchanged) Daily Average New Cases 1.5 (Decreasing) WEEKLY INITIAL MINIMAREM NUMEEKLY INITIAL STATES NUMEEKLY IN

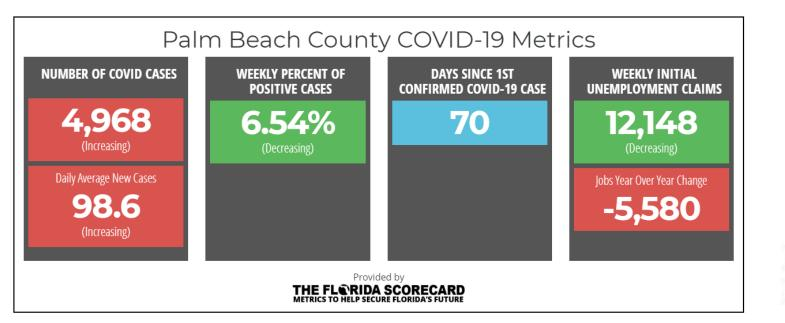
ut Us 🛛 Membership 🖘 pleEventsevin tl'Committees & Groups 🗸 🚽 Vacation & Relocation 👘 Contact Us 🛛 🔍

Gather required support documentation
 Request a consultation at SBDC.FAU.edu

5. Submit your completed electronic application to your SBDC Consultant (via email or dropbox)

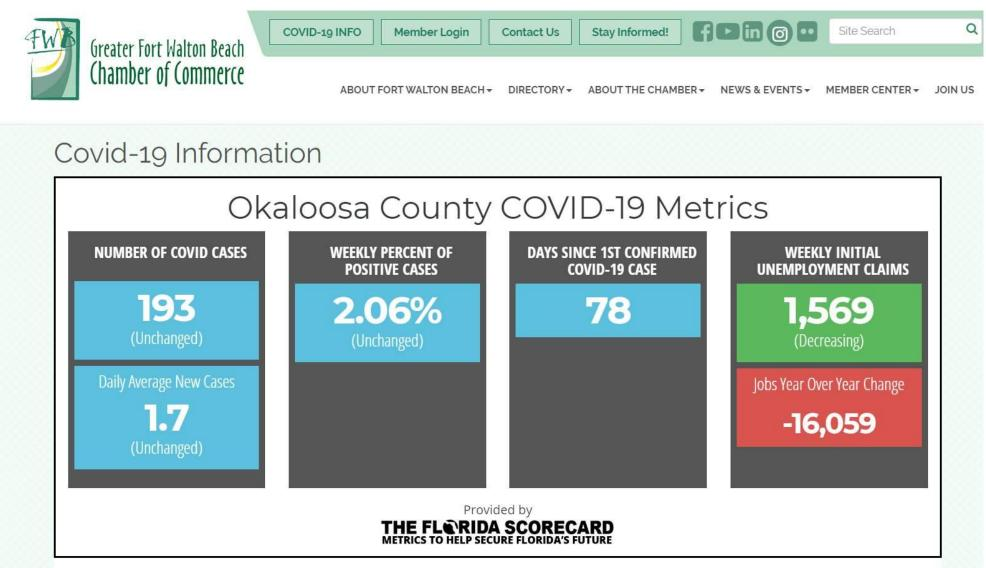
How Do I Submit My Documentation and Completed Application Remotely? (processes and procedures are changing daily, please visit https://floridadisasterloan.org/ for official updates)

Submit completed and signed application and support documentation to the Florida SBDC at FAU consultants. Please sign for an electronic request for consultation at SBDC.FAU.edu

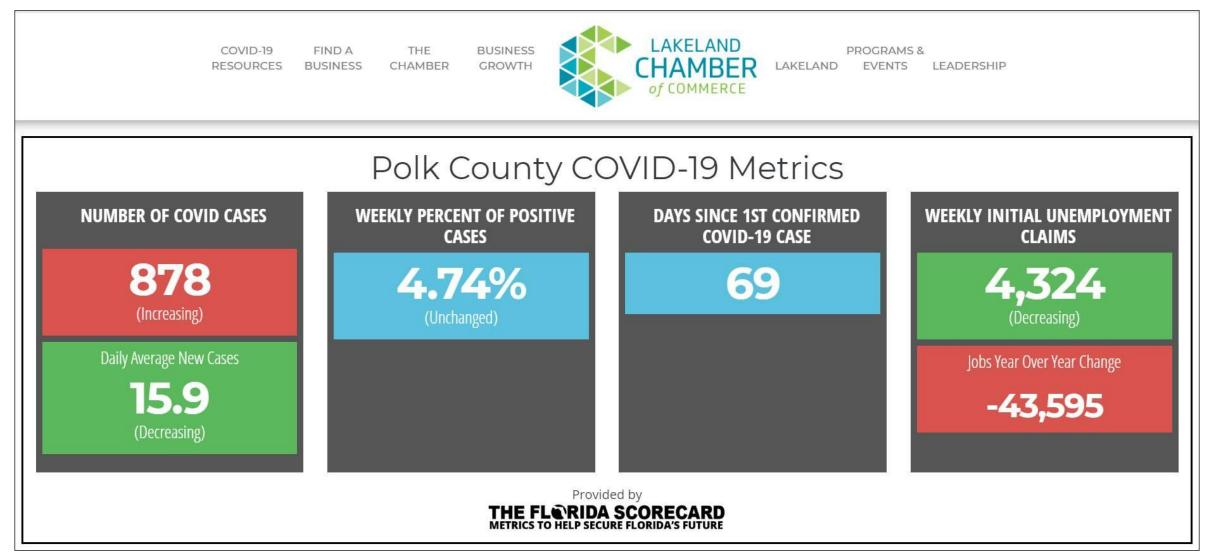






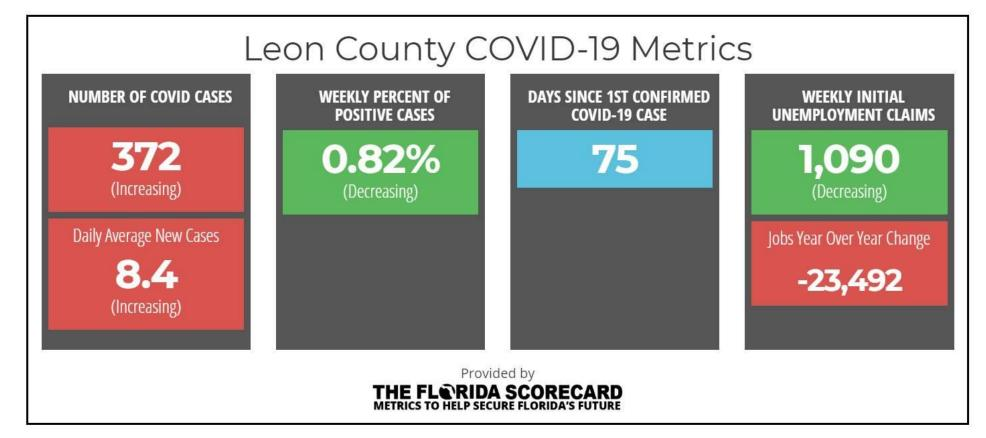






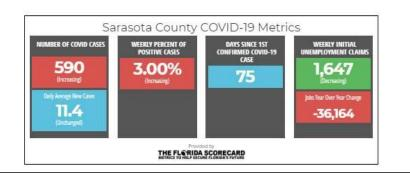
















CHAMBER	L GABLES OF COMMERCE ness • Building Community		Join the Chamber		f
VISIT	LIVE &	BUSINESS	EVENT	CHAMBER	MEMBERS
CORAL GABLES	WORK	DIRECTORY	CALENDAR	INFORMATION	ONLY

Coronavirus Response Toolkit

Florida Department of Health

View Their Homepage

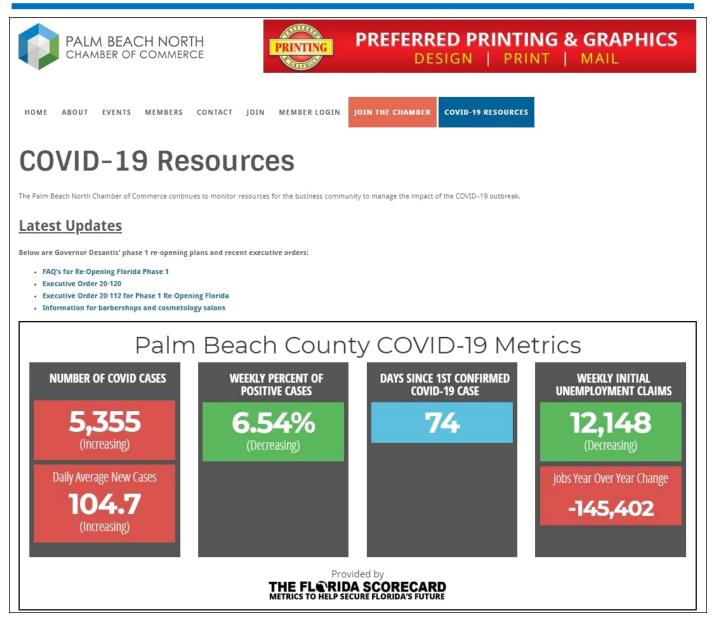
Miami-Dade County COVID-19 Scorecard

View the Metrics









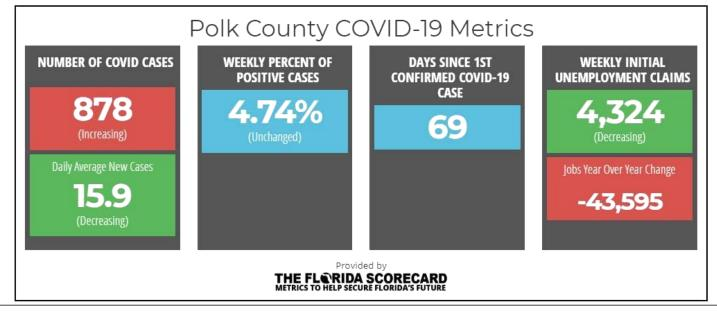


HOME CHAMBER EVENTS DIRECTORY COMMUNITY TOWN DEVELOPMENT GOVERNMENT & EDUCATION CONTACT MEMBERSHIP MEMBERS LOGIN



Information from our Members regarding COVID-19/Coronavirus and daily updates -

****The Chamber office is now open during normal business hours. Monday - Thursday, 9 a.m. - 4 p.m.; Friday, 10 a.m. - 3 p.m. Call us at 863-422-3751 for more information.















EXPERIENCE. BETTER. BUSINESS.









To embed your county's COVID-19 Scorecard data on your homepage, contact Dr. Jerry Parrish directly at **jparrish@flfoundation.org**.



#ChamberStrong Websites

S Florida Scorecard × C Citrus County Chamber of Comm × +	<u> </u>	đ	×
← → C	\$	8) :



Local Chamber affiliated restaurants offering curbside pick-up and/or delivery services.



Local Chamber affiliated restaurants offering limited dine-in services.



Local Chamber affiliated retail shops now open



Local Chamber affiliated salons & barbershops



How the EIDL Loan is affecting Agribusiness



Local businesses currently hiring.



Local Chamber affiliated pharmacies offering prescription delivery or curbside pickup.



How is our school district handling the school closures and distance learning.

#ChamberStrong Videos









#ChamberStrong Videos

"Small Lodging in the New Normal"





"Large Lodging in the New Normal"





#ChamberStrong on Social Media

HR

WE

OUR MEMBERS

#IRCSTRONG

OUR MEMBERS

#IRCSTRONG

DYNAMICS



#MemberMonday

on



Facebook.com/IndianRiverChamber



More Frivolous Lawsuits... You Know They're Coming

May 20, 2020

TO THE MEMBERS OF THE UNITED STATES CONGRESS:

The undersigned chambers of commerce urge Congress to pass timely, temporary and targeted liability relief legislation to provide businesses a safe harbor from unwarranted lawsuits that, left unchecked, will endanger the fight against the pandemic and undermine the safe and orderly return to work for millions of Americans.

From distillers who switched to producing hand sanitizers, to manufacturers that transformed their operations to construct personal protective equipment (PPE) and ventilators, to front line medical professionals treating the afflicted, to pharmaceutical companies that are expediting research into cures, American businesses have rallied to fight the pandemic. During the stay-at-home orders, essential businesses have remained open and innovated in ways that permitted them to continue to provide critical services and supplies. Now millions of other businesses are in the process of reopening, desiring to do so in a safe manner that protects their employees and customers.

This is an unprecedented situation and despite employers' best efforts to comply with public health guidance, many are concerned that they will be forced to defend themselves against a wave of lawsuits. Their concern is driven by the fact that each day brings news of more lawsuits that have already been filed. That is why Congress should provide a safe harbor that holds truly bad actors accountable, but that protects those employers who are working to follow public health guidance. Specifically, temporary protections should remain in place for the duration of the pandemic crisis and response that cover:

- Businesses that work to follow government guidelines against COVID-19 exposure claims.
- Healthcare providers and facilities on the front lines of the COVID-19 response.
- Manufacturers that repurposed production and distribution to provide PPE, sanitizers, and other needed countermeasures.
- Companies that have donated their stock of supplies to hospitals and medical professionals.
- Public companies that could face securities lawsuits, including those driven largely on stock price drops resulting from the global pandemic under the spurious assertion that management failed to warn investors.

To ensure that we continue to wage war against the pandemic while also safely returning Americans to work, Congress must act without delay.

Sincerely,

Business Council of Alabama Alaska Chamber Arizona Chamber of Commerce and Industry Arkansas State Chamber of Commerce/AIA

amber of Commerce unber of Commerce **Business & Industry Association** of Commerce te Chamber of Commerce iber of Commerce nber of Commerce Commerce of Hawaii ation of Commerce & Industry ber of Commerce iber of Commerce tion of Business and Industry iber of Commerce & Industry amber of Commerce sociation of Business and Industry Chamber of Commerce amber of Commerce dustries of Massachusetts amber of Commerce namber of Commerce conomic Council mber of Commerce & Industry mber of Commerce amber of Commerce & Industry etro Chamber of Commerce Industry Association of New Hampshire hamber of Commerce Association of Commerce & Industry Council of New York State a Chamber 1 Dakota Chamber er of Commerce er of Oklahoma iess and Industry Chamber of Business and Industry Thamber of Commerce a Chamber of Commerce Chamber of Commerce and Industry amber of Commerce & Industry ation of Business amber mber of Commerce nber of Commerce of Washington Business 1 Chamber of Commerce

> hamber of Commerce Commerce

anufacturers & Commerce

Engage your chamber with shielding Florida businesses from frivolous lawsuit by contacting...

dhart@flchamber.com



FloridaChamber.com/LitigationCenter

FLORIDA* POLITICS

EMAILS & OPINIONS

Mark Wilson, David Lawrence: A toohidden key to a more rapid recovery

If we want people back to work quickly after COVID-19, child care must become a priority

now.



By Guest Author on April 20, 2020



Reimagining Child Care and the Business Response Webinar

May 28, 1:00 p.m. EDT



Rep. Vance Aloupis CEO Children's Movement of Florida



Madeleine Thakur Chief of Staff Children's Movement of Florida



Register at FloridaChamber.com/ Childcare

Chris Duggan Executive Director FLAEYC

Also joined by **Erin Smeltzer**



Executive Director, The Association of Early Learning Coalitions

Florida's Relaunch Continues



Mark Wilson President and CEO Florida Chamber of Commerce



Dr. Jerry Parrish Chief Economist Florida Chamber Foundation

May 29, 2:00 p.m. EDT

Register at www.FloridaChamber.com/Events



II. Florida Chamber Survey Results





With Florida's phased-in approach, are your members getting access to PPEs in order to keep customers and employees safe?



FLORIDA CHAMBER SAFETY COUNCIL



You have a lifeline with **Diego Sanchez** at dsanchez@flchamber.com

How often does your chamber engage social media?

Daily94%Weekly4%Monthly0%What's social media?2%



Assuming colleges and universities welcome their students back to campus this fall, is your chamber interested in providing guidance to local businesses to help them be "student and faculty" ready for their safe return and integration into your community?





If we are successful having 501c(6)s added to the next congressional stimulus package, will your chamber apply for a loan/grant?

 Yes
 77%

 No
 1%

 Maybe
 22%



The Florida Chamber is writing a "sign-on" letter to Florida's congressional delegation encouraging them to pass targeted, federal COVID-19 safe harbor legislation to protect businesses from lawsuits. Can we add your chamber to our sign-on letter?

 Yes
 67%

 No
 0%

 Unsure
 33%



What else do you want more information on during these webinars?

Top Responses

- #ChamberStrong program update
- Congressional delegation sign-on letter and if other states are finding success in protecting businesses



III. Relaunch Florida Task Force Framework for Local Leadership



Uniting Business for Good



Relaunch Florida Alignment

Aligning national, state and local guidelines for reopening Florida in a strategic way that ensures the safety of all Floridians.

> White House guidelines to reopening America (3 phases)

Gov. DeSantis / State Level Local Framework



OPENING UP AMERICA AGAIN





BASED ON UP-TO-DATE DATA AND READINESS

Proposed Phased Approach

MITIGATES RISK OF RESURGENCE

PROTECTS THE MOST VULNERABLE

IMPLEMENTABLE ON **STATEWIDE OR COUNTY-BY-COUNTY** BASIS AT GOVERNORS' DISCRETION

Phase One SPECIFIC TYPES OF EMPLOYERS

SCHOOLS AND ORGANIZED YOUTH ACTIVITIES (e.g., daycare, camp) that are currently closed should remain closed.

VISITS TO SENIOR LIVING FACILITIES AND HOSPITALS should be prohibited. Those who do interact with residents and patients must adhere to strict protocols regarding hygiene.

LARGE VENUES (e.g., sit-down dining, movie theaters, sporting venues, places of worship) can operate under strict physical distancing protocols.

ELECTIVE SURGERIES can resume, as clinically appropriate, on an outpatient basis at facilities that adhere to CMS guidelines.

GYMS can open if they adhere to strict physical distancing and sanitation protocols.

BARS should remain closed.



Phase Two

FOR STATES AND REGIONS WITH NO EVIDENCE OF A REBOUND AND THAT SATISFY THE GATING CRITERIA A SECOND TIME

Phase Two

SPECIFIC TYPES OF EMPLOYERS SCHOOLS AND ORGANIZED YOUTH ACTIVITIES (e.g., daycare, camp) can reopen.

VISITS TO SENIOR CARE FACILITIES AND HOSPITALS should be prohibited. Those who do interact with residents and patients must adhere to strict protocols regarding hygiene.

LARGE VENUES (e.g., sit-down dining, movie theaters, sporting venues, places of worship) can operate under moderate physical distancing protocols.

ELECTIVE SURGERIES can resume, as clinically appropriate, on an outpatient and in-patient basis at facilities that adhere to CMS guidelines.

GYMS can remain open if they adhere to strict physical distancing and sanitation protocols.

BARS may operate with diminished standing-room occupancy, where applicable and appropriate.

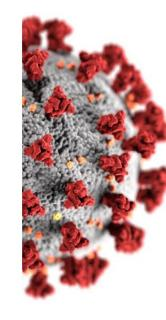
EACH PHASE OF THIS GUIDANCE ADDRESSES THOSE ASPECTS OF DAILY LIFE FOR WHICH RESTRICTIONS REMAIN APPROPRIATE DUE TO COVID.



Phase Three

FOR STATES AND REGIONS WITH NO EVIDENCE OF A REBOUND AND THAT SATISFY THE GATING CRITERIA A THIRD TIME

Relaunching Florida's Economy Safely **Through These Resources**



CDC Activities and Initiatives Supporting the **COVID-19 Response and the President's Plan for Opening America Up Again**

May 2020

Centers for Disease Control and Prevention (CDC) Coronavirus Disease 2019 (COVID-19)

Response

Practices

19 testing is essential. CDC is working within the "All-ofp increase testing capacity and availability to improve case ses of the US plan to Opening Up America Again. As the supply and seen broadened to include a wider range of people and situations.

ommendations for testing: V/hcp/clinical-criteria.html

iss the US government to support diverse efforts to increase sis, surveillance, and outbreak control: nagement: CDC is working with federal government partners to s, clinics, and public health departments to ensure the capability 1 a turnaround time needed for appropriate clinical care and public

ment partners to provide a wide range of technical assistance Ip them develop a state-specific testing plan that meets their

laboratories with sufficient quantities of devices, reagents, and ational Reagent Resource (IRR). se Coronavirus Task Force to enhance the national supply of ; so that the commercial market is able to supply state efforts. This achieve a rate of less than 10% positive tests for COVID-19 comatic, and pre-symptomatic individuals. k Control: Identify newly emergent cases or clusters of COVID-19 itic individuals who are prioritized by public health officials and :OVID-19 cases to public health systems. CDC is: vide surveillance systems to identify any areas of potential COVIDof CDC's Influenza-Like Illness Network and the National Syndromic

ns at state, local, territorial, and tribal levels to develop a robust infections, particularly among vulnerable populations such as people of racial and ethnic minority groups (e.g., African i, Alaska Natives) at higher risk of disease, and those in areas of ed settings, and congregate housing ed surveillance efforts for identifying infections through routine encounters.

and contact tracing efforts through increased public health staff

liagnostic test manufacturers and state health departments to from rapid, point-of-care devices assays for use in surveillance and for potential use for returning to

cal, and other partners to define the circumstances where testing ul in controlling the pandemic, as well as the best application of

haso specific Throshold

Threshold for entering	Threshold for entering	Threshold for entering
Phase 1	Phase 2	Phase 3
Downward trajectory (or near-zero incidence) of documented cases over a 14-day period	Downward trajectory (or near-zero incidence) of documented cases for at least 14 days after entering Phase 1	Downward trajectory (or near-zero incidence) of documented cases for at least 14 days after entering Phase 2
Downward trajectory (or	Downward trajectory (or	Downward trajectory (or
near-zero incidence) of	near-zero incidence) of CLI	near-zero incidence) of CL
CLI syndromic cases	syndromic cases reported	syndromic cases reported
reported over a 14-day	for at least 14 days after	for at least an additional 1
period	entering Phase 1	days after entering Phase
Downward trajectory (or near-zero incidence) of ILI reported over a 14- day period	Downward trajectory (or near-zero incidence) of ILI reported for at least 14 days after entering Phase 1	Downward trajectory (or near-zero incidence) of ILI reported for at least an additional 14 days after entering Phase 2
Downward trajectory (or	Downward trajectory (or	Downward trajectory (or
near-zero percent	near-zero percent positive)	near-zero percent positive
positive) of positive tests	of positive tests as a	of positive tests as a
as a percentage of total	percentage of total tests	percentage of total tests
tests over a 14-day	for 14 days after entering	for at least 14 days after
period (flat or increasing	Phase 1 (flat or increasing	entering Phase 2 (flat or
volume of tests)	volume of tests)	increasing volume of tests
Jurisdiction inpatient &	Jurisdiction inpatient & ICU	Jurisdiction inpatient & IC
ICU beds <80% full	beds <75% full	beds <70% full
Staff shortage in last	Staff shortage in last week	Staff shortage in last weel
week = no	= no	= no
PPE supplies adequate	PPE supplies adequate for	PPE supplies adequate for
for >4 days	>4 days	>15 days
Test availability such that	Test availability such that	Test availability such that
percentage of positive	percentage of positive tests	the percentage of positive
tests is ≤20% for 14 days	is <15% for 14 days	tests is <10% for 14 days
Median time from test	Median time from test	Median time from test
order to result is ≤4 days	order to result is <3 days	order to result is <2 days

tween phases should also consider the public health capacity of the jurisdiction based on w. Other epidemiologic data sources available locally can be used to corroborate trends logic gating criteria. Special consideration should be given to infections identified in ngs such as healthcare personnel, patients in healthcare facilities (e.g., pursing homes, term care facilities), and residents of congregate living settings (e.g., prisons, youth erserved populations, and people of racial and ethnic minority groups (e.g., African Indians, Alaska Natives) at higher risk of disease. Incidence and trajectory (increasing COVID-19 illnesses in the surrounding region should also be considered.



FLORIDA CHAMBER of Commerce

IV. Health and Economic Data and Analysis Dr. Jerry Parrish

Foundation

Average Daily COVID-19 Case Increase: Updated May 25, 2020

Florida Cases: 51,746 Increase in Cases: 879 Avg. Daily New Cases: 768.9 Hospitalized: 9,424 Total People Tested: 909,928 Increase in Tests: 37,012 Percent Positive: 5.7% Florida Deaths: 2,252 Increase in Deaths: 15

0.3

2.4

1.5

1.7

2.3

3.1

10.1

1.8

0.0

9.6

0.2

0.8

0.0

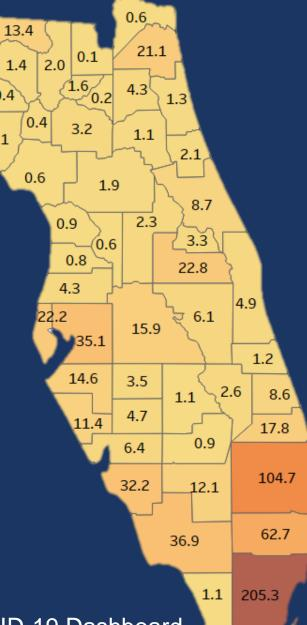
0.6

0.4

2.1

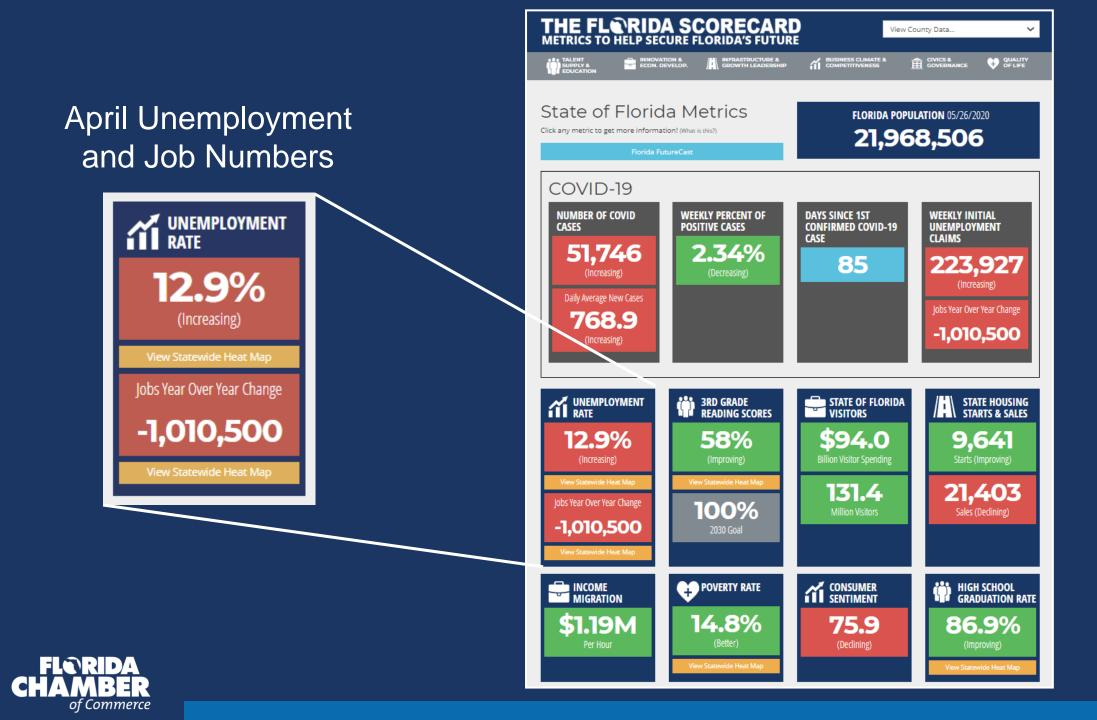
0.8

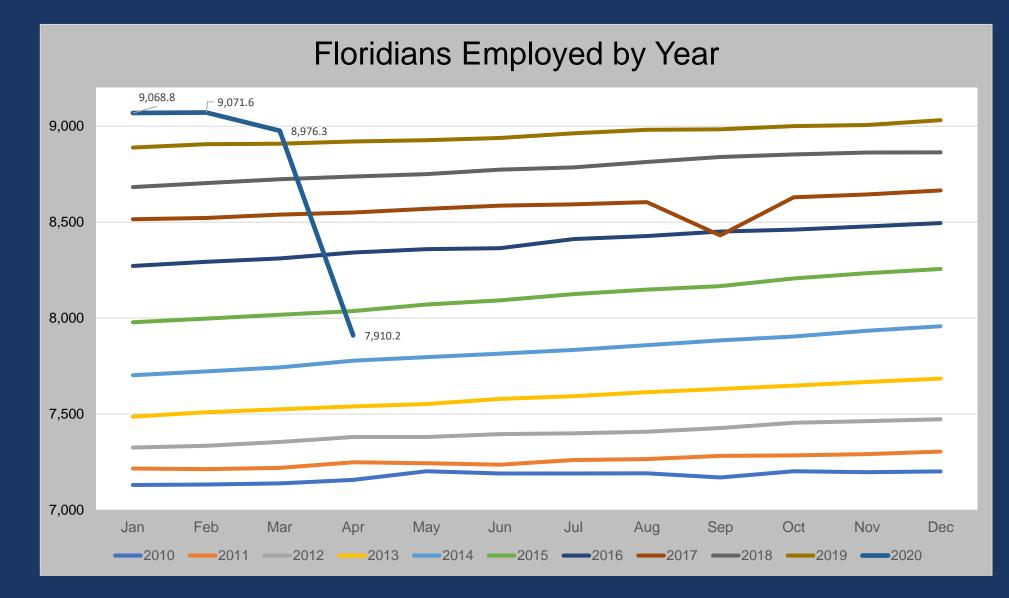
8.4 0.1





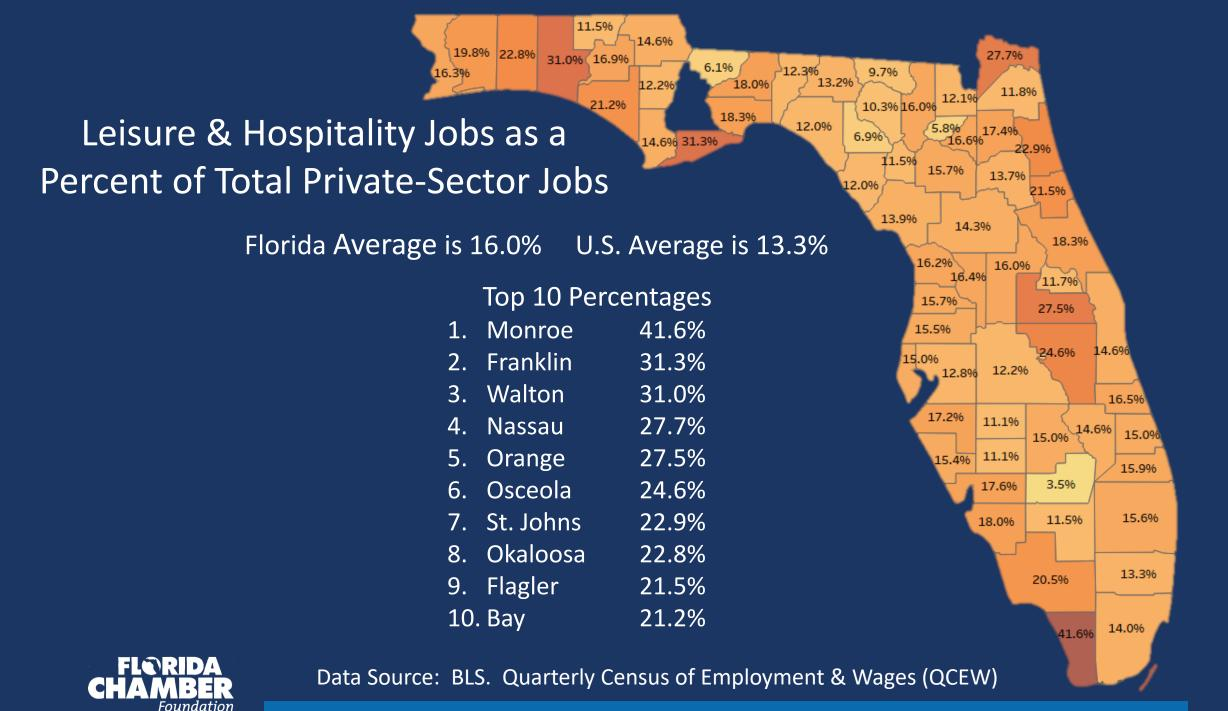
Data Source: Florida Department of Health COVID-19 Dashboard







Data Source: US Bureau of Labor Statistics



Job Loss by Category: April 2019 to April 2020

Industry	Job Loss	Percent Loss
Total – All Industries	-1,010,500	-11.3%
Leisure & Hospitality	-520,200	-41.5%
Trade, Transportation & Utilities	-145,100	-8.1%
Professional & Business Services	-117,400	-8.5%
Education & Health Services	-90,600	-6.8%
Other Services	-61,700	-17.5%
Manufacturing	-24,900	-6.5%
Financial Activities	-17,100	-2.9%
Construction	-900	-0.2%



MSA Job Loss: April 2020 versus April 2019

Top Number: Job Loss Bottom Number: Percent Loss

Florida equivalent: -17.9%

-31,085

-14.1%

MSA Ranking on Percent of Jobs Lost Year-over-Year

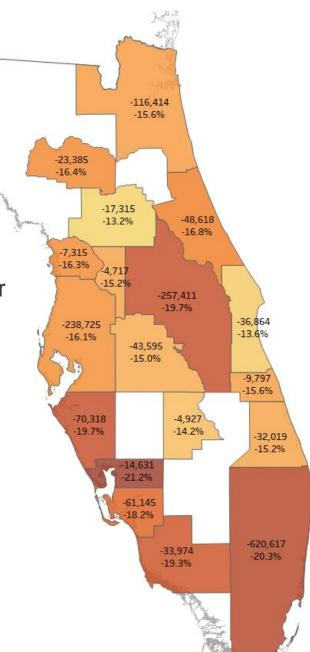
-21,302

-17.2%

-14,165

-16.5%

- 1. Punta Gorda
- 2. Miami-Ft. Lauderdale-West Palm Beach
- 3. North Port-Sarasota-Bradenton
- 4. Orland-Kissimmee-Sanford
- 5. Naples-Immokalee-Marco Island
- 6. Cape Coral-Fort Myers
- 7. Crestview-Ft. Walton Beach-Destin
- 8. Deltona-Daytona Beach-Ormond Beach
- 9. Panama City
- 10. Gainesville





Data Source: Florida Department of Economic Opportunity, LAUS

-28,994

-15.4%

-21.2%

-20.3%

-19.7%

-19.7%

-19.3%

-18.2%

-17.2%

-16.8%

-16.5%

-16.4%

County Job Loss: April 2020 versus April 2019

Top Number: Job Loss **Bottom Number: Percent Loss**

Florida equivalent: -17.9%

-16,059

-17.2%

-5,243

-17.3%

-11,226

-14.1%

-20,489

·14.6%

Highest Percent Job Loss:

1.	Charlotte	-21.2%
2.	Miami-Dade	-20.6%
3.	Palm Beach	-20.5%
4.	Sarasota	-19.8%
5.	Broward	-19.8%
6.	Osceola	-19.8%
7.	Seminole	-19.8%
8.	Orange	-19.7%
9.	Manatee	-19.7%
10	. Lake	-19.5%

Lowest Percentage:

-945

-14.2%

-1,498

-16.1%

-13,261

16.5%

-2.484

-15.0%

-727

-15.7%

904

6.6%

-2,465

-390

·15.3%

-805

-17.89

-13.7% -23,492

-2,214

15.3%

-15.6%

-1,032

-14.5%

-421

-15.2%

-747

-13.4%

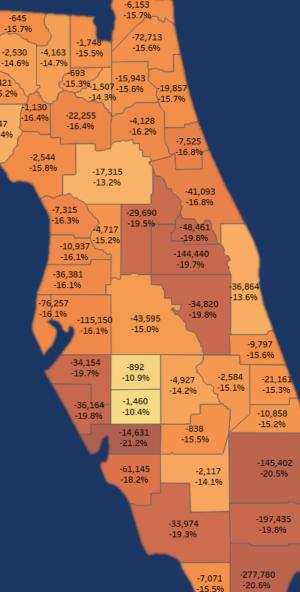
-1,055

13.3%

-823

-15.1%

1.	DeSoto	-10.4%
2.	Hardee	-10.9%
3.	Marion	-13.2%
4.	Taylor	-13.3%
5.	Dixie	-13.4%
6.	Brevard	-13.6%
7.	Gadsden	-13.7%
8.	Santa Rosa	-14.1%
9.	Hendry	-14.1%
10	. Holmes	-14.2%





Data Source: Florida Department of Economic Opportunity, LAUS

V. Open Discussion and Q&A





1.Sign up to receive the Florida Chamber COVID-19 Membership Update in your inbox EVERY morning.

2.Learn more by visiting FloridaChamber.com/Coronavirus



"Florida's Relaunch Continues" Webinar



Mark Wilson President and CEO Florida Chamber of Commerce Dr. Jerry Parrish Chief Economist Florida Chamber Foundation

May 29, 2:00 p.m. EDT

Register at www.FloridaChamber.com/Events





RELAUNCH FLORIDA

Uniting Business for Good





Local Chamber Webinar #9: May 26, 2020