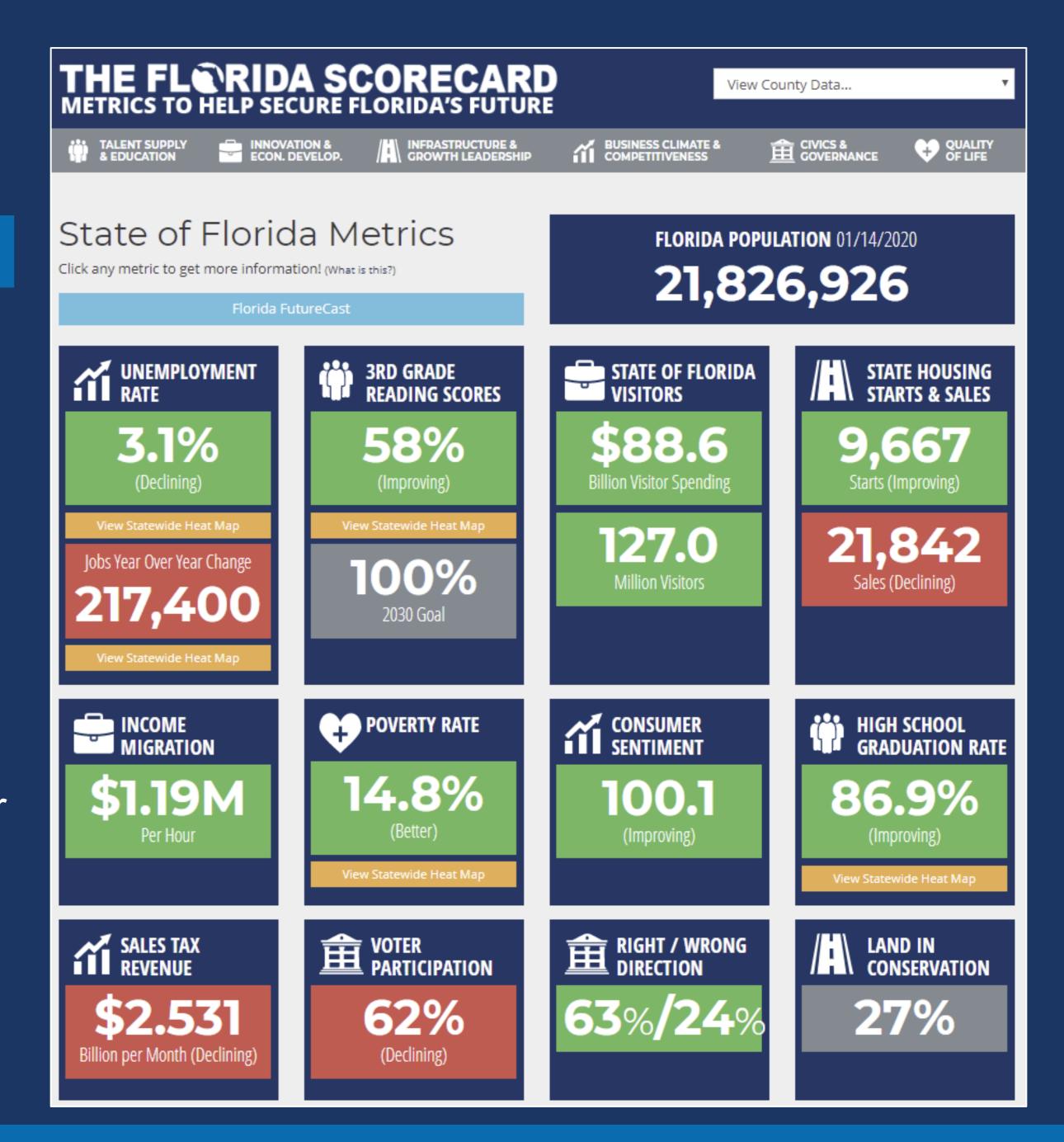
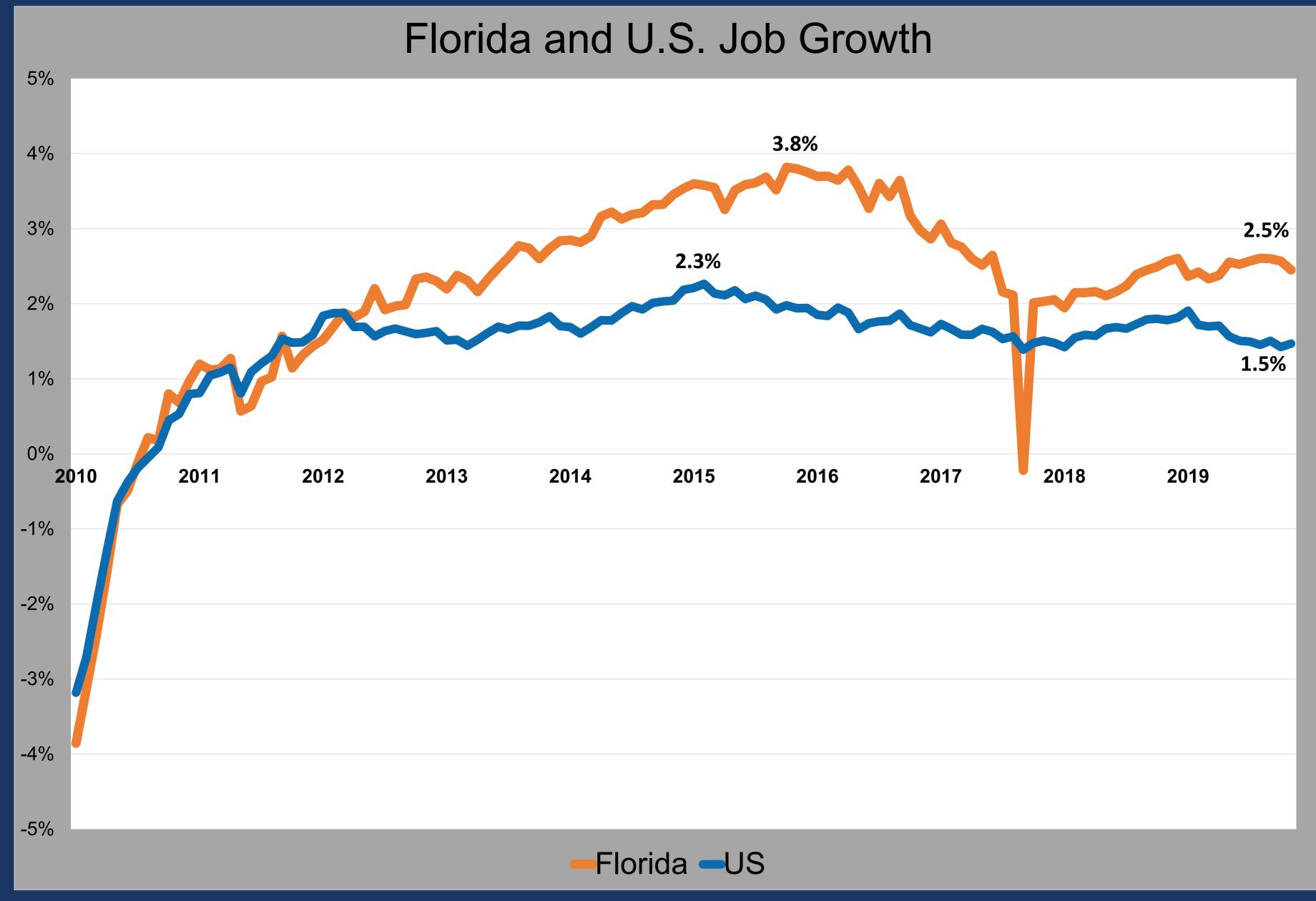
## www.TheFloridaScorecard.org

- Florida's Economy \$1.1 Trillion GDP (17<sup>th</sup>)
- 21.8 Million Residents
  - 3<sup>rd</sup> / 26M By 2030 / Around 900 per Day
- 127.0 Million Visitors In 2018 paid more than \$12 billion in state and local taxes
- Florida's Income Migration \$1.19 Million/hour

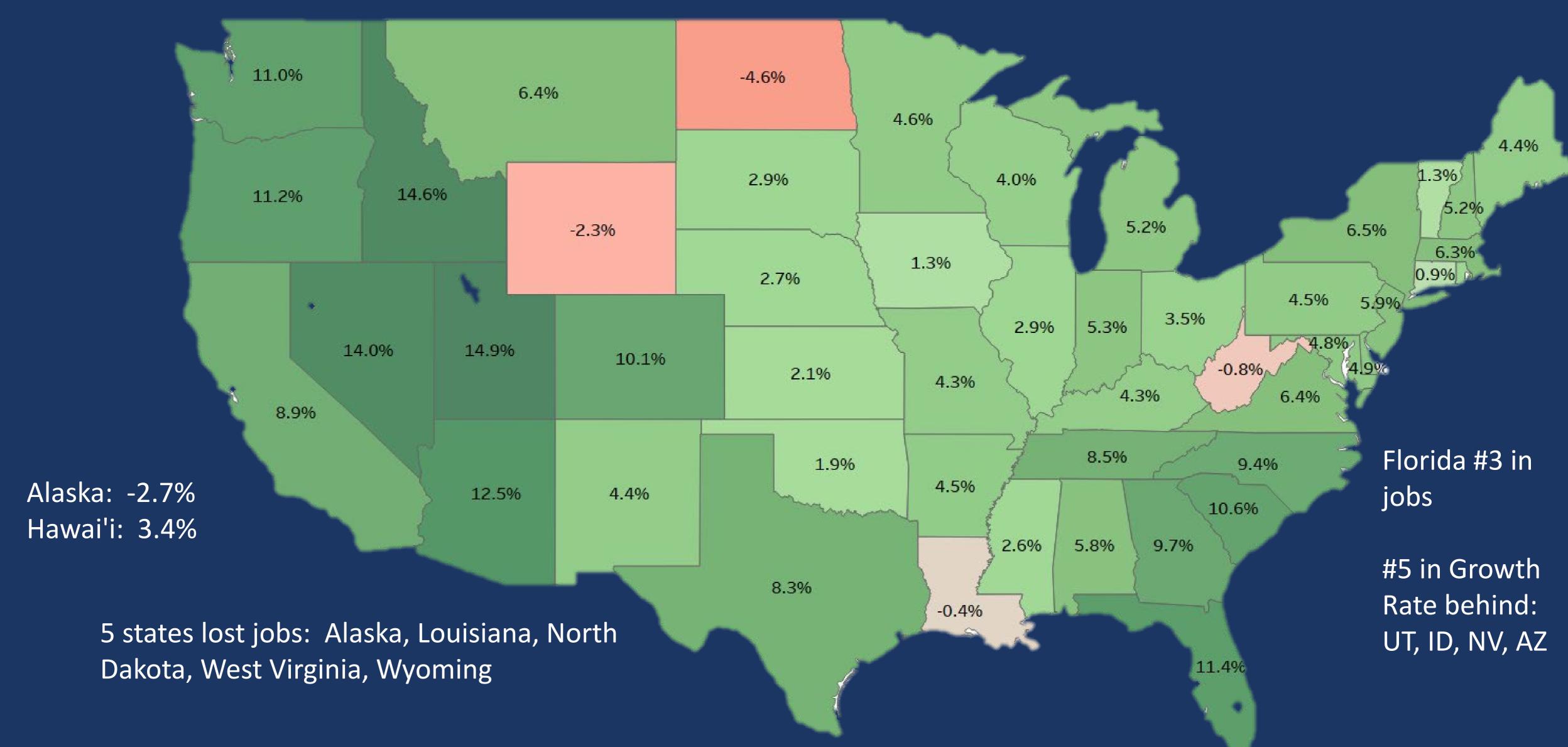








### All States – Job Growth Rates 2015-2019





Data Source: Bureau of Labor Statistics, QCEW

Job Creation 2015-2019

U.S. Growth Rate: 6.8%

Florida Growth Rate: 11.4%

12,152

11.4%

4,708

16.4%

5,267

8.2%

3,613

17.1%

#### Highest Job Growth:

4		00 740
	Orange	99,719
<b></b> •	Oldlige	

- Miami-Dade 80,364
- Hillsborough 62,413
- Broward 57,802
- Palm Beach 48,995
- Duval 48,815

#### Highest Growth Rate:

209

11.4%

696

19.6%

-1,263

2.0%

809 9.0%

6

0.3%

86

2,013

12.2%

4.1%

-20

-0.8%

23.5% \$\int 10,413 \rightarrow 173 \rightarrow 344

9.8% 12.0%

-113

-2.2%

11.2%

\_3.9%

143

1.6%

-10.2%

1,187

6.6%

**€**0.3%/

9,564

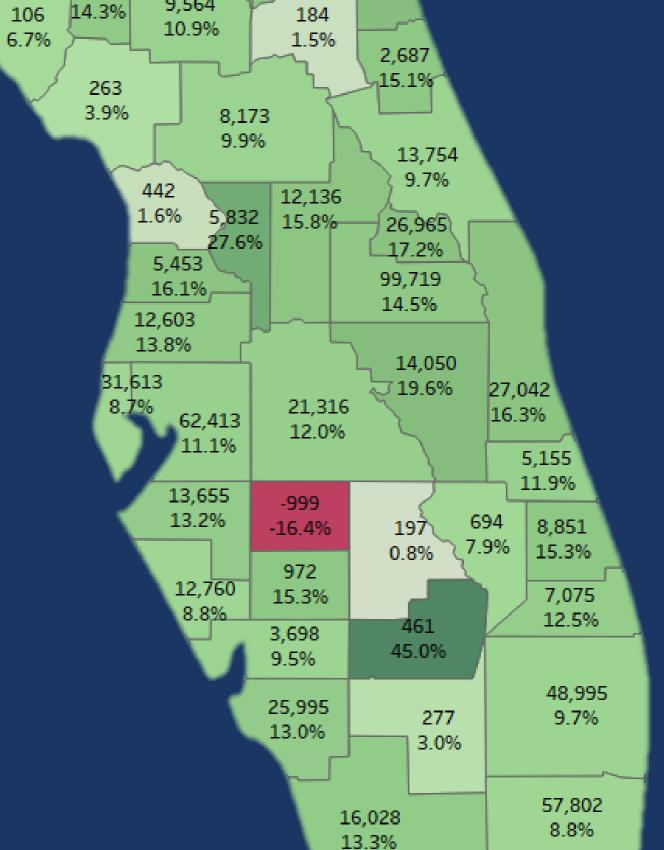
1.	Glades	45.0%

- Sumter 27.6%
- Gadsden 23.5%
- Nassau 19.8%
- Osceola 19.6%
- Washington 19.6%

7 Florida Counties Lost Jobs



Data Source: Quarterly Census of Employment & Wages (QCEW)



80,364

8.6%

972 2.8%

19.8%

6,204

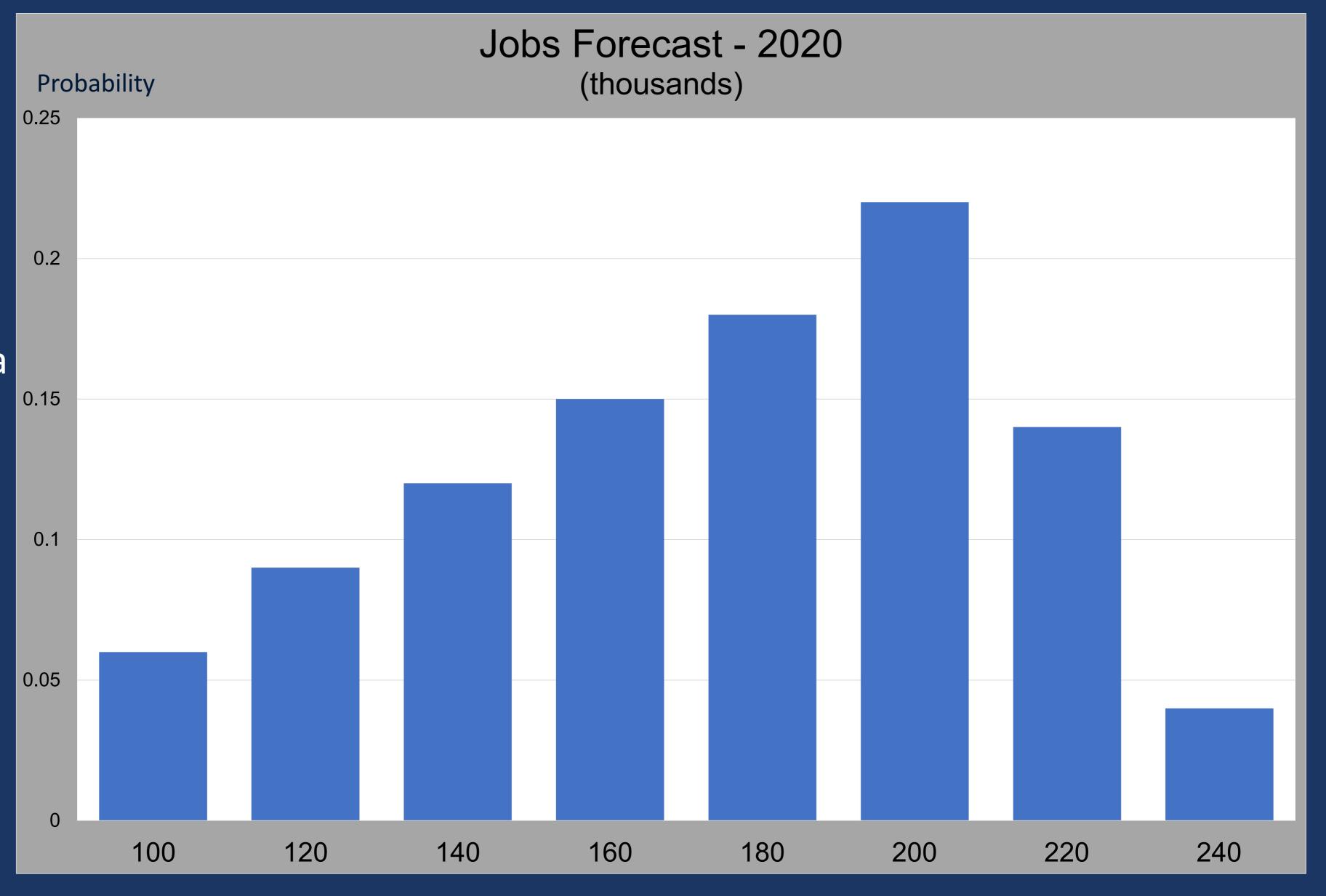
15.5%

48,815

11.6%

10,977

There is a 54% probability that Florida will create between 170,000 and 230,000 jobs in 2020





# THE FLORIDA SCORECARD METRICS TO HELP SECURE FLORIDA'S FUTURE

View County Data...



TALENT SUPPLY & EDUCATION











State of Florida FutureCast

QUALITY OF LIFE

State of Florida Metrics (What is this?) Business Climate & Competitiveness

Click any metric to get more information!

PROBABILITY OF FL RECESSION

21.2% (Declining)

FLORIDA LEADING INDEX

81,100

CONSUMER SENTIMENT

100.1

(Improving)

CEO RANK

2nd

(Unchanged)

STATE LEGAL CLIMATE RANKING

46th (Unchanged)

**Top 12** 2030 Goal

SALES TAX REVENUE

**\$2.531** 

Billion per Month (Declining)

BUSINESS TAX CLIMATE

4th

#1 2030 Goal OPEN JOBS

284,800

(Increasing)

Unemployed Persons (Declining)

STATE RANKING FOR AUTOMOBILE **INSURANCE** AFFORDABILITY

#48

HOMEOWNERS' INSURANCE **AFFORDABILITY** 

Homeowners' Insurance Affordability data is available at the county level.

View Statewide Heat Map

ASSIGNMENT OF BENEFITS SUITS

34,289

FLORIDA CHAMBER Foundation

