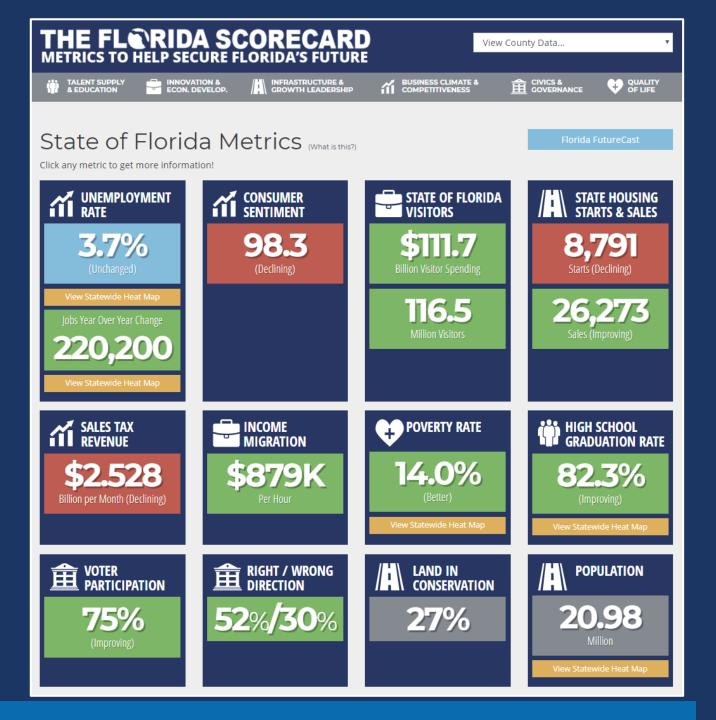
www.TheFloridaScorecard.org

Downloadable charts

Data is downloadable

Links to data sources

Free to use





THE FLORIDA SCORECARD METRICS TO HELP SECURE FLORIDA'S FUTURE

View County Data...







INFRASTRUCTURE & GROWTH LEADERSHIP







MATIONAL 8TH GRADE RANKINGS

42nd

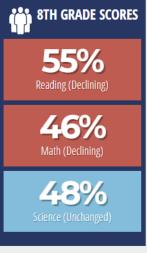
State of Florida Metrics (What is this?) Talent Supply & Education

Click any metric to get more information!



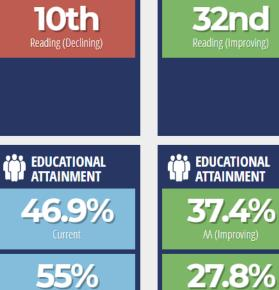
62%

HIGH SCHOOL GRADUATION RATE **82.3**%











THE FLORIDA SCORECARD METRICS TO HELP SECURE FLORIDA'S FUTURE

View County Data...













Orange County Metrics (What is this?)

Click any metric to get more information!

UNEMPLOYMENT RATE

3.3%

1 1 V 0 V 6

With Disability (2014) 20.0%

25,597

View Statewide Heat Ma

HOUSING PERMITS

6,156

Permits (Improving)

SALES TAX REVENUE

\$220.00

Million per Year (Improving)

Florida FutureCast

WEALTH MIGRATION

\$122.78

Million per Year

POVERTY RATE

15.4%

View Statewide Heat Map

HIGH SCHOOL GRADUATION RATE

82.3%

(Imbroving)

View Statewide Heat Map

LAND IN CONSERVATION

17%

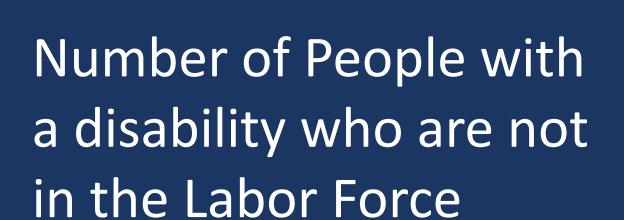


1.31

Million

View Statewide Heat Map





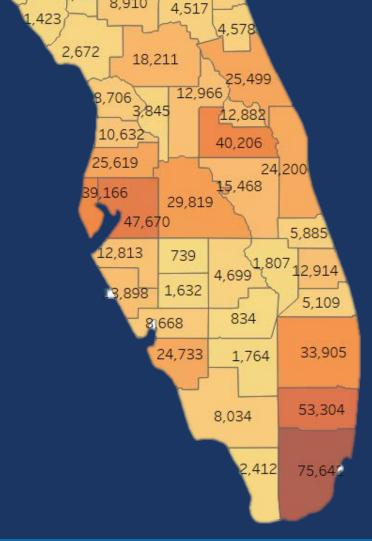
7,906 7,636

3,262(1.785

9.671

1,432

1,489



3,525

38,62

2,8523,7991,540

8,910



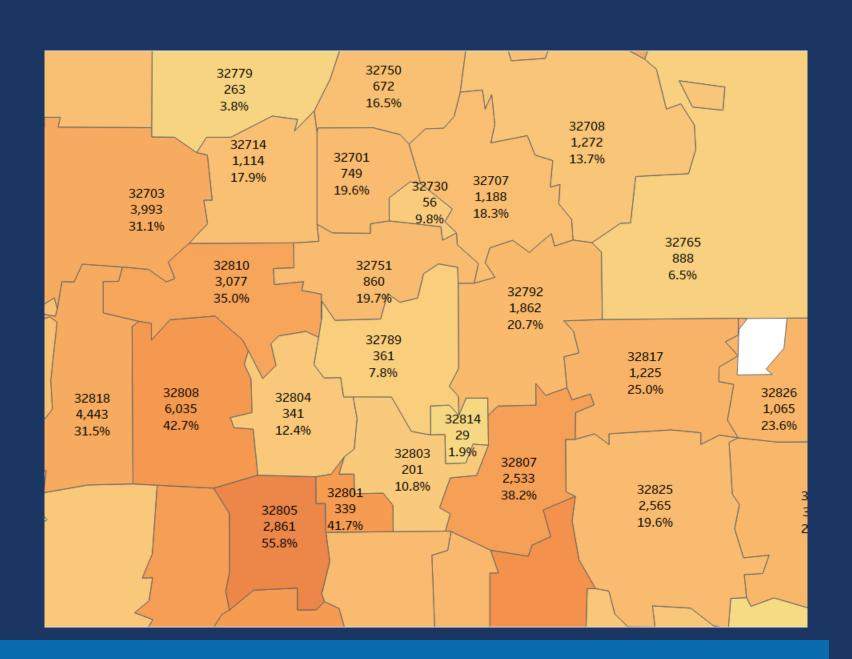
Data Source: U.S. Census Bureau, American Community Survey. 2016 Data

Under-18 Poverty by Zip Code

Legend:
Zip Code
Number of kids in Poverty
Percent of kids in Poverty

Data Source: U.S. Census Bureau, American Community Survey. 2016 Data.





www.TheFloridaScorecard.org

Downloadable charts

Data is downloadable

Links to data sources

Free to use

