

Later today, this presentation can be downloaded at:

www.FloridaChamber.com/BrowardWorkshop



### **Unifying Florida's Business Community**



Solutions (Research)





Actions (Lobbying & Grassroots)





Leadership (Elections)





### The Framework For Florida's Future





## First \$1,000,000 Contribution

H. WAYNE HUIZENGA

4-7-10

mark Great job today at the Broward wookshop meeting. you and the chamber have down a great job and are pointed in the right direction. Congrats. (Check enclosed.) Wagne



63-4/630

### HUIZENGA FAMILY FOUNDATION INC

450 E. Las Olas Blvd., Suite 1500 Ft. Lauderdale, FL 33301

AMOUNT \$1,000,000.00 04/07/2010

PAY One Million Dollars And 00 Cents TO THE ORDER OF:

FLORIDA CHAMBER OF COMMERCE ED FOUNDATION INC 136 SOUTH BRONOUGH STREET TALLAHASSEE, FL 32302

SECURITY FEATURES INCLUDED, DETAILS ON BACK.

#5577# #O63000047# 229008248373#





### In Terms of Economics, Florida is Changing

- Florida's Economy \$964.9 Billion
  GDP (16<sup>th</sup> / \$1T by 2019)
- 20.61 Million Residents (3<sup>rd</sup> / +5.4M by 2030 / +1000/day)
- Florida creates around 1 out of every 10 jobs in the U.S.
- 112.3 Million Visitors in 2016
- 3.6% Unemployment Rate





## **Broward Regional Scorecard**

	NET NEW JOBS NEEDED BY 2020	NET NEW JOBS NEEDED BY 2030	JOB CREATION JUNE 2016 – JUNE 2017 (GROWTH RATE)	CURRENT ESTIMATED POPULATION	2030 ESTIMATED POPULATION	POVERTY RATE UNDER 18 KIDS/RATE
Broward	21,780	70,283	40,075 (4.2%)	1,919,632	2,117,200 to 2,295,600	81,928/20.3%
Florida	800,000	2 million	226,200 (2.7%)	20.61 million	26 million	944,415/23.4%



### **Income Migration**

Total Wealth Migration from 1992 - 2015



### **Florida**

# Broward County



#### **Gained Wealth From:**

\$25.12 billion New York

\$15.90 billion New Jersey

\$11.55 billion Illinois

\$9.31 billion Pennsylvania

\$8.83 billion Ohio

#### Lost Wealth To:

\$1.56 billion Texas

\$1.25 billion North Carolina

\$802.57 million Tennessee

\$448.63 million South Carolina

\$437.33 million Arizona

### Gained Wealth From:

\$5.89 billion Miami-Dade County, FL

\$478.33 million Queens County, NY

\$378.36 million Nassau County, NY

\$339.73 million Cook County, IL

\$336.87 million Kings County, NY

### Lost Wealth To:

\$3.41 billion Palm Beach County, FL

\$460.25 million St. Lucie County, FL

\$299.82 million Martin County, FL

\$269.07 million Lee County, FL

\$260.00 million Brevard County, FL



### \$80 Billion Reasons To Start Dialing Tomorrow

## THE WALL STREET JOURNAL.

Tax Overhaul Just Another Reason to Move to Florida, Chamber Says

December 1, 2017 – Theo Francis

Forget the weather—the Florida Chamber of Commerce is touting the federal tax overhaul as a come-on to businesses that might relocate to the Sunshine State.

In an email blasted out to its chapters "from Pensacola to Key West" this week, the Florida Chamber brags that people moving to Florida from seven states in the Northeast and Midwest brought with them some \$80 billion in income. The states include New York (\$25.1 billion), New Jersey (\$15.9 billion), Illinois (\$11.6 billion) and Ohio (\$8.8 billion).

Or, as the email put it: "\$80 Billion Reasons To Start Dialing Tomorrow."

"As the tax package nears passage, the Florida Chamber encourages you to consider calling companies looking to expand and grow," the email says. "When you call them, please invite them to look at the additional advantages Florida will have after the tax package passes."



 2007-2010: Only 9 Florida Counties Gained Jobs

• 2007-2010: Florida Lost 596,114 Jobs

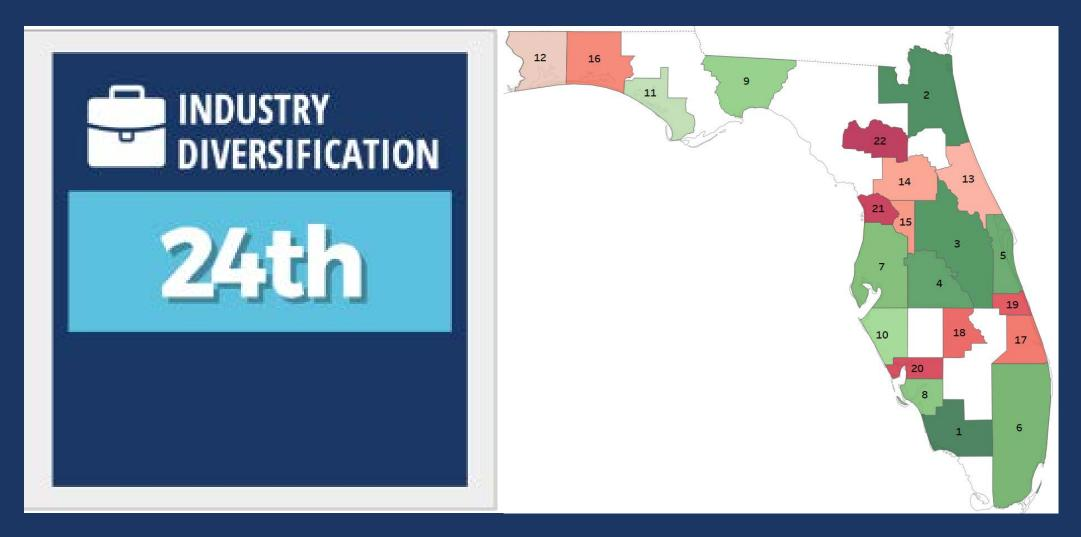
 2011-2016: 48 Florida Counties Gained Jobs

• 2011-2016: Florida Gained 1.3 million

Counties	Job Creation 2007-2010	Job Creation 2011-2016
Broward	-123,009 (-12.8%)	89,112 (15.2%)
Miami-Dade	-98,910 (-8.3%)	131,975 (11.6%)
Palm Beach	-23,331 (-3.9%)	89,112 (15.2%)



### **Economics: Income Diversification**







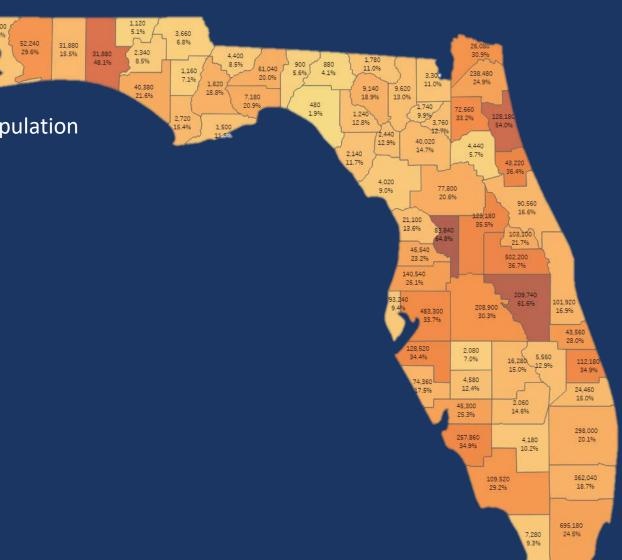
### Florida's next 5.4 million People

Top Number: Population Increase

**Bottom Number: Percentage Increase** 

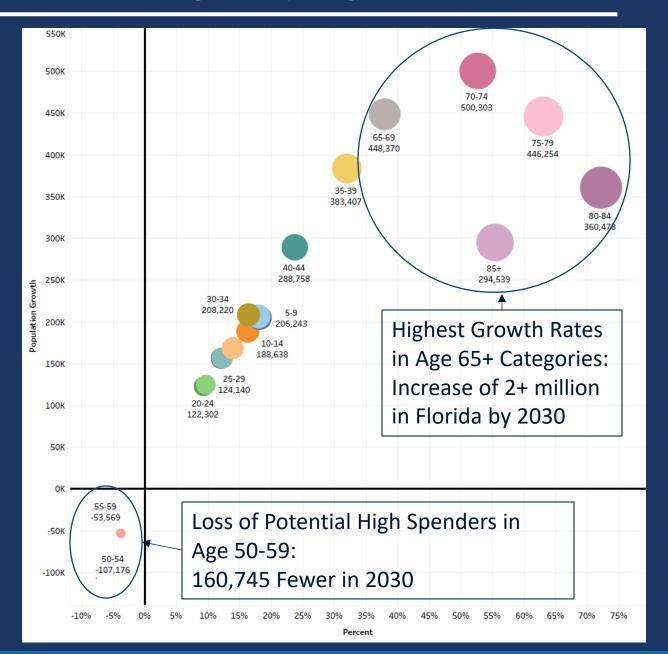
Top 8 Counties Expected to account for 56.9% of Population Increase:

- 1. Miami-Dade
- 2. Orange
- 3. Hillsborough
- 4. Broward 362,040
- 5. Palm Beach
- 6. Lee
- 7. Duval
- 8. Osceola






### Population Changes by Age Group 2016-30







## Does Florida's Legislature Exist To Enrich Plaintiff **Attorneys Or To Serve The Sunshine State's Voters?**



## THE WALL STREET JOURNAL.

### Florida's Trial Bar Hurricane

Legal abuse threatens insurers that absorb extreme weather risk.

Governor Rick Scott has done heroic work to shore up the finances of Florida's catastrophic insurer before the next big hurricane makes landfall. But storm or no storm, taxpayers will still get whacked with Category 5 bills if Tallahassee doesn't shut down the state's latest plaintiffs attorney get-rich-quick scheme.

in cahoots with local contractors, are crisscrossing the state way their insurance rights, a practice known as hange, the lawyers promise to handle property npany for settlement paydays.

vners is what happens next. A 1950s-era Florida for all attorneys fees if they lose in court

### THE WALL STREET JOURNAL

#### How Florida Saved Taxpayers

September 12, 2017 - Wall Street Journal Editorial Board

These columns are often critical of government, especially when public officials put taxpayers on the hook for future risks. Think Fannie Mae, or federal flood insurance. So it's worth pointing out when a government acts to reduce taxpayer liabilities ahead of a fiscal storm, as Florida did before Hurricane Irma.

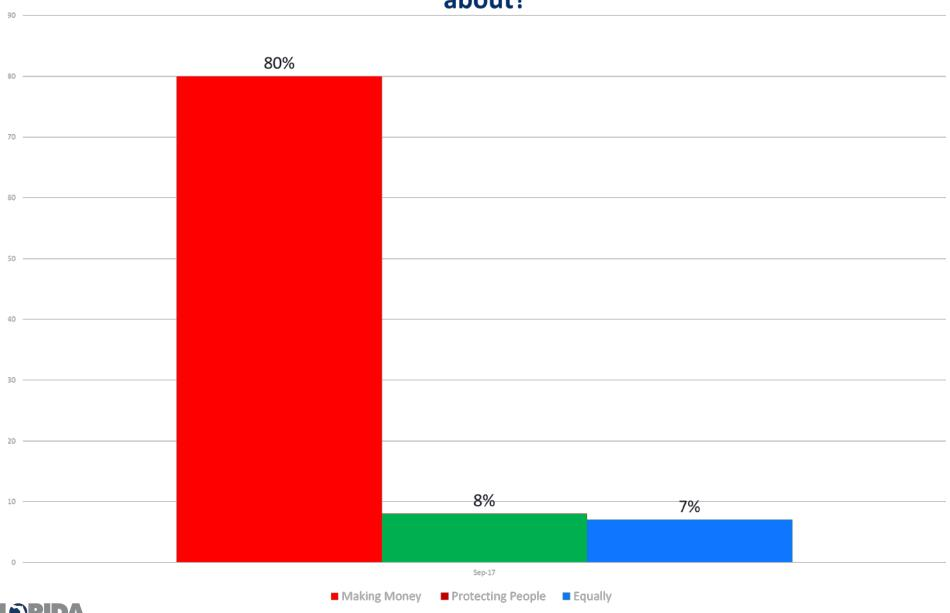
The example is taxpayer-backed Citizens Property Insurance Corp., the state-owned insurer that not long ago was a fiscal disaster awaiting the next hurricane. But CEO Barry Gilway told us Tuesday that he's "absolutely confident" that Citizens, which boasts a \$7.4 billion fiscal surplus. "can cover all the claims from Irma." The news should come as a relief to policy holders and Floridians who hold other forms of insurance, all of whom Citizens can tax, under state law to fill fiscal holes

The Tallahassee-based insurer's good fortune is due to a mix of luck, in the form of 12-year lull in major hurricanes, and some important reforms that weren't always popular when they were made. Since taking the CEO job in June 2012, Mr. Gilway, backed by Chairman Christopher Gardner and Governor Rick Scott, bought reinsurance, built surpluses and aggressively shrank its footprint in the state.

In 2011 Citizens insured 1.5 million policyholders; today it insures 452,000. Private insurers have taken up the slack. This had the benefit of spreading damage risk from hurricanes across. the globe via reinsurance rather than keeping it all in Florida.

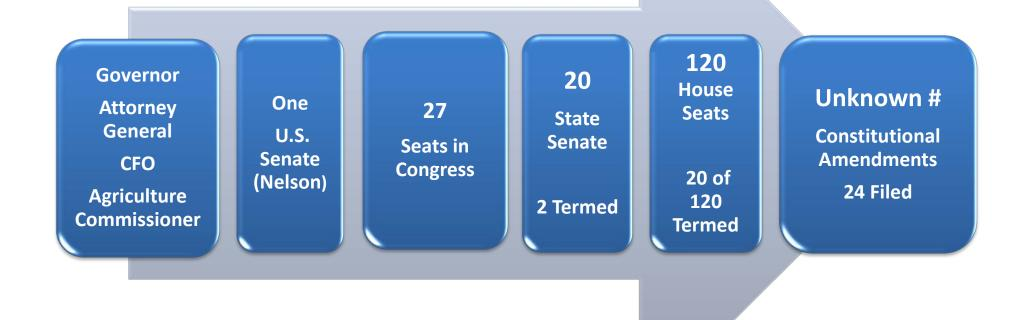


## What do you believe TV trial lawyers are more concerned about?





### The 2018 Florida Ballot – Will Business Finally Unite?



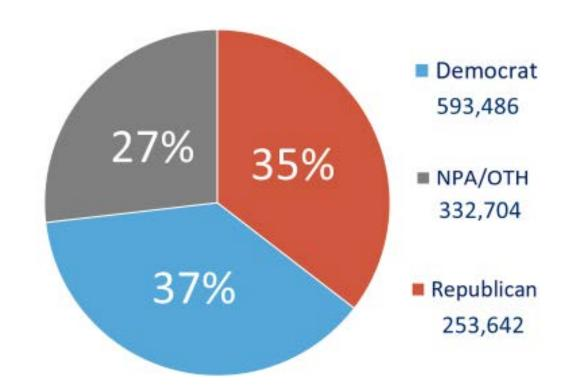


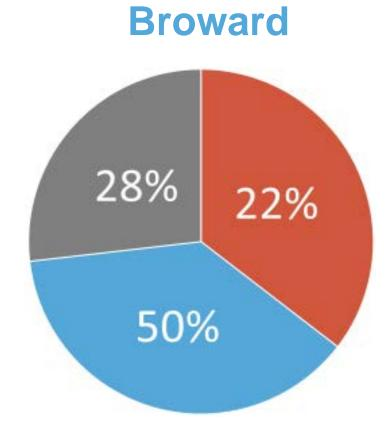
### **Registered Voters**

### **Statewide**



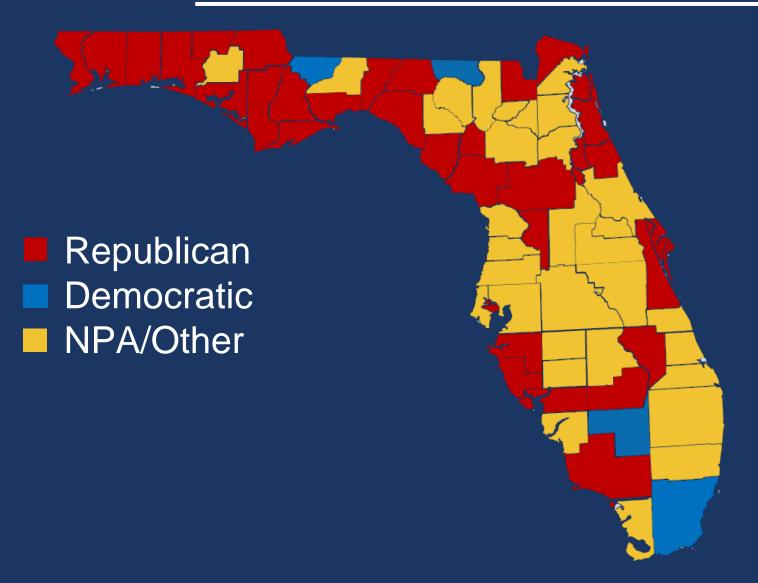
- NPA/OTH 3,494,791
- Republican4,548,627







### New Voters By County



Year-to-date

- NPA 42%
- Republican 29%
- Democrat 27 %

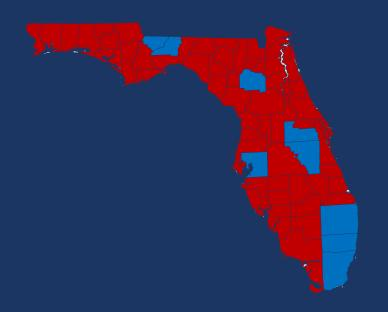


## **Top Three Voter Concerns**

Statewide	JOBS	НС	ED	OTHER
	13	16	12	Global Warming 6% Immigration 6% Crime Drugs 3%
Jacksonville	18	9	4	Immigration 9%
Gainesville	10	10	30	Global Warming 10%
Tallahassee	27	20	13	Global Warming 7%
Panama City/Pensacola	11	8	14	Immigration 11%
Orlando/Daytona	16	17	13	Global Warming 6%
Tampa/St. Pete	10	13	12	Global Warming 7%
Ft. Myers/Naples	12	31	10	Global Warming 7%
Broward/Miami	13	17	13	Global Warming 9%
Palm Beach	8	17	11	Infrastructure/Roads 8%



### **How Trump Won Florida: By County (9 Clinton – 58 Trump)**





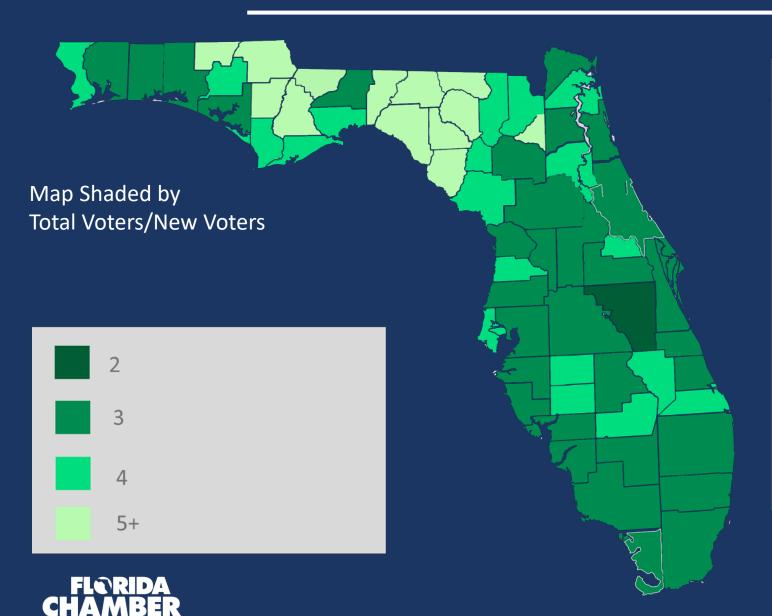


76%

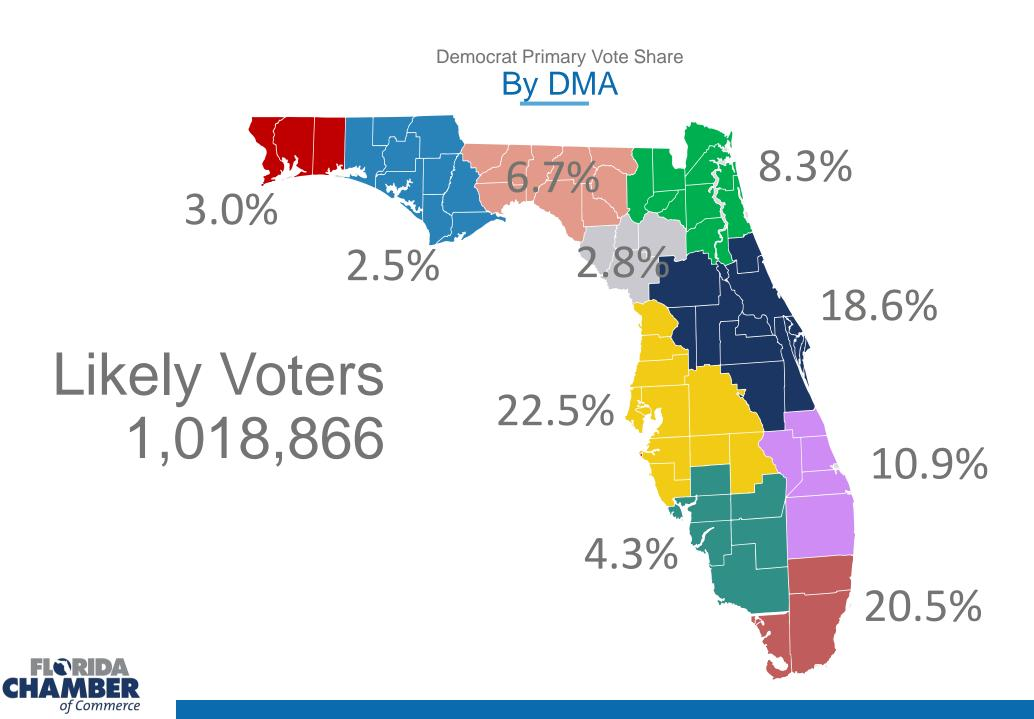
22%

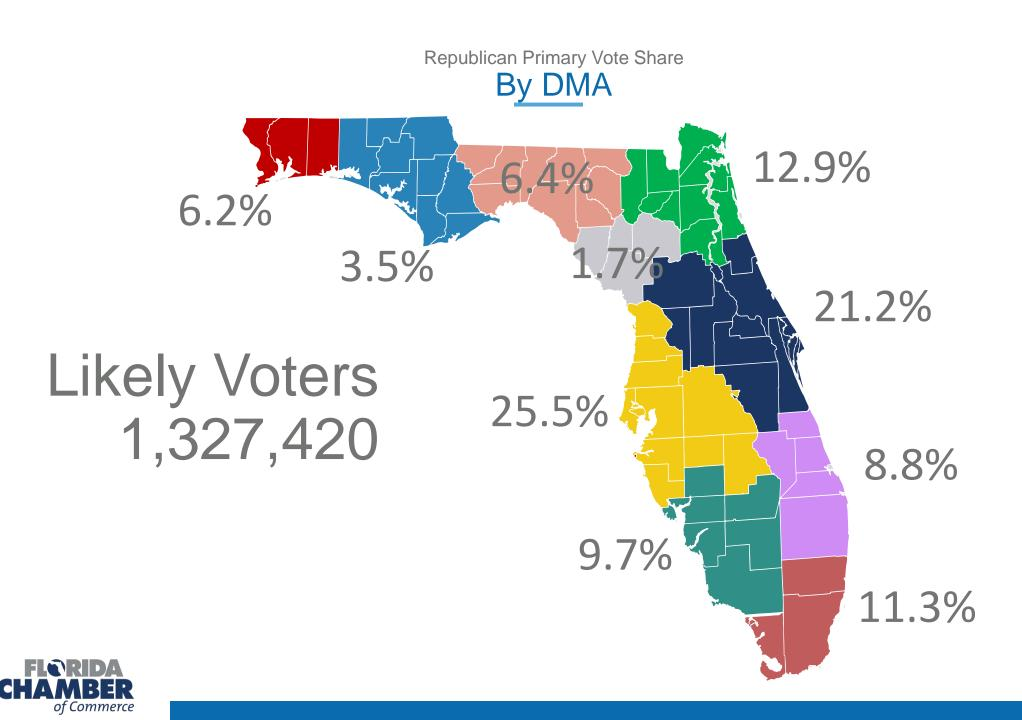


### Scott Era: New Voters

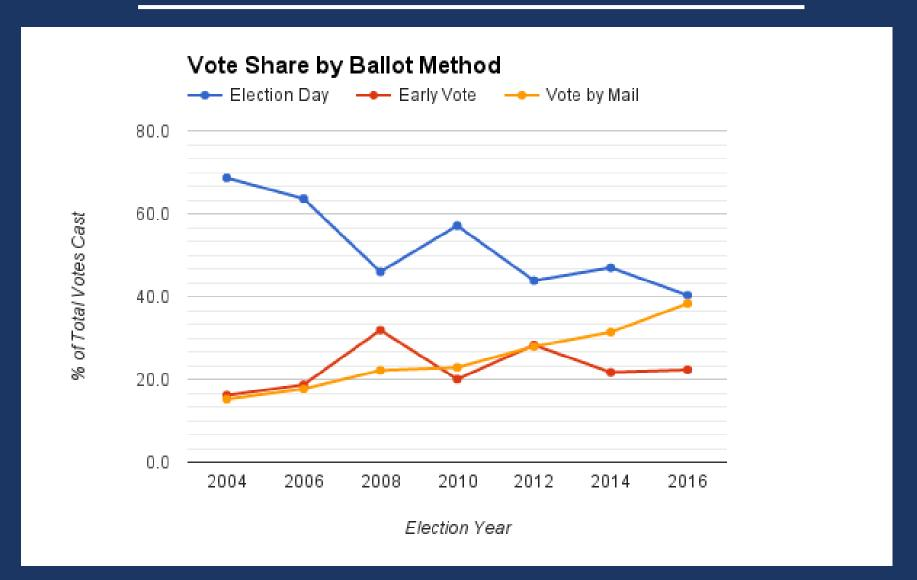


Statewide	4,055,643	
Men	1,840,493(45%)	
Women	1,987,565(49%)	
Republicans	1,136,191(28%)	
Democrats	1,339,335(33%)	
NPA/Others	1,580,117(38%)	
White	2,301,161(57%)	
Black	512,875(13%)	
Hispanics	844,338(21%)	





### Floridians Are Changing The Way They Vote





### **Voting Method: Why It Matters**





## Right Direction vs. Wrong Track

Statewide	56:27
Jacksonville	69:15
Gainesville	40:40
Tallahassee	67:13
Panama City/Pensacola	81:6
Orlando/Daytona	50:30
Tampa/St. Pete	57:23
Ft. Myers/Naples	64:26
Broward/Miami	49:38
Palm Beach	52:36

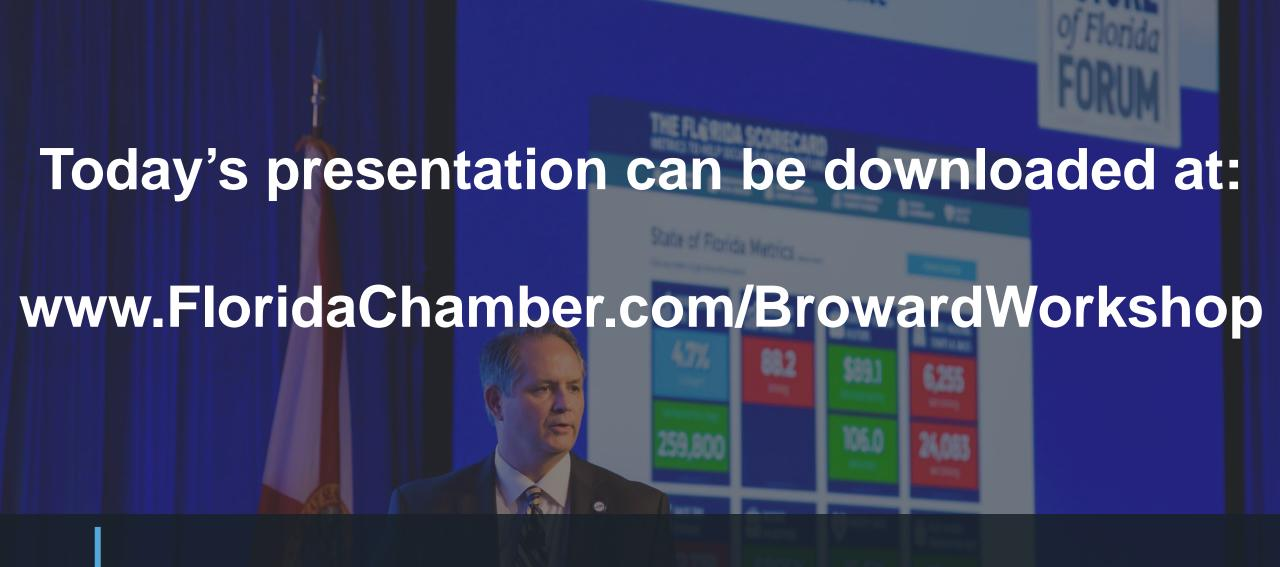
56:27	
61:25	
52:29	
78:11	
41:40	
41:35	
61:24	
38:34	
58:29	



### **2018 Statewide Candidates & Rumored Candidates**

Office	Republicans	Democrat
Governor	Adam Putnam; Jack Latvala	Gwen Graham; Andrew Gillum; Chris King; Philip Levine; Mystery Millionaire
Attorney General	Jay Fant; Ashley Moody; Frank White; Joe Negron; Ross Spano	Ryan Torrens; Jack Seiler; Sean Shaw
Chief Financial Officer	Jimmy Patronis; Tom Lee	Jeremy Ring; Bob Buckhorn
Commissioner of Agriculture	Matt Caldwell; Denise Grimsley; Paul Paulson; Baxter Troutman	R. David Walker





mwilson@flchamber.com

### Florida's Game Changers/Headwinds



**Term-limits** creating Kings and Queens in Leadership – short term vs. long term.



Florida has become a **testing ground** for national issues and Constitutional Amendments as **turnout drivers** (The Alliance)



Out of state **billionaires** with their own anti-business agendas, essentially creating their own political machinery to advance their agendas.



State Republican and Democratic parties in states of disarray.



National Politics – Are President Trump and and/or Congress a tailwind or headwind?



Proliferation of "paid" and "fake" news creating uncertainty.

